

Product datasheet for MR222082L3

Trip6 (NM_011639) Mouse Tagged Lenti ORF Clone

Product data:

Product Type: Expression Plasmids

Product Name: Trip6 (NM_011639) Mouse Tagged Lenti ORF Clone

Tag: Myc-DDK

Symbol: Trip6

Mammalian Cell Puromycin

Selection:

Vector: pLenti-C-Myc-DDK-P2A-Puro (PS100092)

E. coli Selection: Chloramphenicol (34 ug/mL)

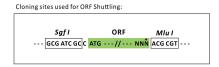
ORF Nucleotide

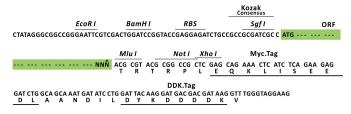
The ORF insert of this clone is exactly the same as(MR222082).

Sequence:

Restriction Sites: Sgfl-Mlul

Cloning Scheme:





^{*} The last codon before the Stop codon of the ORF.

ACCN: NM_011639 **ORF Size:** 1443 bp



OriGene Technologies, Inc. 9620 Medical Center Drive, Ste 200

CN: techsupport@origene.cn

Rockville, MD 20850, US Phone: +1-888-267-4436 https://www.origene.com techsupport@origene.com EU: info-de@origene.com



Trip6 (NM_011639) Mouse Tagged Lenti ORF Clone - MR222082L3

OTI Disclaimer: The molecular sequence of this clone aligns with the gene accession number as a point of

reference only. However, individual transcript sequences of the same gene can differ through naturally occurring variations (e.g. polymorphisms), each with its own valid existence. This clone is substantially in agreement with the reference, but a complete review of all prevailing

variants is recommended prior to use. More info

OTI Annotation: This clone was engineered to express the complete ORF with an expression tag. Expression

varies depending on the nature of the gene.

Components: The ORF clone is ion-exchange column purified and shipped in a 2D barcoded Matrix tube

containing 10ug of transfection-ready, dried plasmid DNA (reconstitute with 100 ul of water).

Reconstitution Method: 1. Centrifuge at 5,000xg for 5min.

2. Carefully open the tube and add 100ul of sterile water to dissolve the DNA.

3. Close the tube and incubate for 10 minutes at room temperature.

4. Briefly vortex the tube and then do a quick spin (less than 5000xg) to concentrate the liquid

at the bottom.

5. Store the suspended plasmid at -20°C. The DNA is stable for at least one year from date of

shipping when stored at -20°C.

RefSeq: <u>NM 011639.3</u>, <u>NP 035769.1</u>

RefSeq Size: 1760 bp
RefSeq ORF: 1443 bp
Locus ID: 22051
UniProt ID: Q9Z1Y4

Cytogenetics: 5 G2

Gene Summary: Relays signals from the cell surface to the nucleus to weaken adherens junction and promote

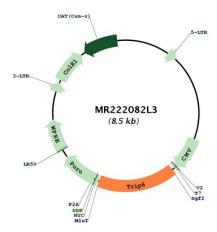
actin cytoskeleton reorganization and cell invasiveness. Involved in lysophosphatidic acid-induced cell adhesion and migration. Acts as a transcriptional coactivator for NF-kappa-B and

JUN, and mediates the transrepression of these transcription factors induced by

glucocorticoid receptor (By similarity).[UniProtKB/Swiss-Prot Function]



Product images:



Circular map for MR222082L3