

## **Product datasheet for MR221727L4**

# OriGene Technologies, Inc.

9620 Medical Center Drive, Ste 200 Rockville, MD 20850, US Phone: +1-888-267-4436 https://www.origene.com techsupport@origene.com EU: info-de@origene.com CN: techsupport@origene.cn

### C1qtnf5 (NM 001040632) Mouse Tagged Lenti ORF Clone

#### **Product data:**

**Product Type:** Expression Plasmids

**Product Name:** C1qtnf5 (NM\_001040632) Mouse Tagged Lenti ORF Clone

Tag: mGFP Symbol: C1qtnf5

**Synonyms:** Adie; CTR; Ctrp5; Mfrp

Mammalian Cell Puromycin

Selection:

**Vector:** pLenti-C-mGFP-P2A-Puro (PS100093)

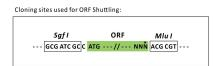
E. coli Selection: Chloramphenicol (34 ug/mL)

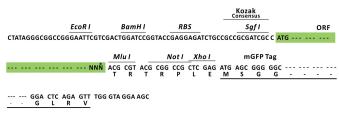
ORF Nucleotide The ORF insert of this clone is exactly the same as(MR221727).

Sgfl-Mlul

Sequence:

Restriction Sites: Cloning Scheme:





<sup>\*</sup> The last codon before the Stop codon of the ORF

ACCN: NM\_001040632

ORF Size: 732 bp



#### C1qtnf5 (NM\_001040632) Mouse Tagged Lenti ORF Clone - MR221727L4

**OTI Disclaimer:** The molecular sequence of this clone aligns with the gene accession number as a point of

reference only. However, individual transcript sequences of the same gene can differ through naturally occurring variations (e.g. polymorphisms), each with its own valid existence. This clone is substantially in agreement with the reference, but a complete review of all prevailing

variants is recommended prior to use. More info

**OTI Annotation:** This clone was engineered to express the complete ORF with an expression tag. Expression

varies depending on the nature of the gene.

**Components:** The ORF clone is ion-exchange column purified and shipped in a 2D barcoded Matrix tube

containing 10ug of transfection-ready, dried plasmid DNA (reconstitute with 100 ul of water).

**Reconstitution Method:** 1. Centrifuge at 5,000xg for 5min.

2. Carefully open the tube and add 100ul of sterile water to dissolve the DNA.

3. Close the tube and incubate for 10 minutes at room temperature.

4. Briefly vortex the tube and then do a quick spin (less than 5000xg) to concentrate the liquid

at the bottom.

5. Store the suspended plasmid at -20°C. The DNA is stable for at least one year from date of

shipping when stored at -20°C.

RefSeq: <u>NM 001040632.2</u>, <u>NP 001035722.1</u>

 RefSeq Size:
 1366 bp

 RefSeq ORF:
 732 bp

 Locus ID:
 235312

 UniProt ID:
 Q8K479

 Cytogenetics:
 9 24.62 cM

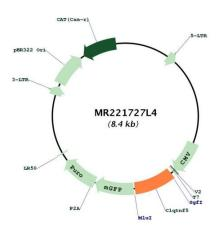
**Gene Summary:** The protein encoded by this gene is a member of the C1q/tumor necrosis factor superfamily.

This family member is a secretory protein that functions in eye development. Mutations in this gene are thought to underlie the pathophysiology of late-onset retinal degeneration (L-ORD) and early-onset long anterior zonules (LAZ). Bicistronic transcripts composed of the coding sequences for this gene (C1qtnf5) and the membrane-type frizzled-related protein gene (Mfrp) have been identified, and the resulting products can interact with each other. Cotranscription of C1qtnf5 and Mfrp has been observed in both human and mouse. Alternative

splicing results in multiple transcript variants. [provided by RefSeq, Jun 2010]



## **Product images:**



Circular map for MR221727L4