

## **Product datasheet for MR221327**

### Mlana (NM 029993) Mouse Tagged ORF Clone

**Product data:** 

**Product Type: Expression Plasmids** 

**Product Name:** Mlana (NM\_029993) Mouse Tagged ORF Clone

Tag: Myc-DDK Symbol: Mlana

Synonyms: A930034P04Rik; Mart1

**Mammalian Cell** Neomycin

Selection:

**ORF Nucleotide** 

Vector: pCMV6-Entry (PS100001) E. coli Selection: Kanamycin (25 ug/mL) >MR221327 ORF sequence

Red=Cloning site Blue=ORF Green=Tags(s) Sequence:

TTTTGTAATACGACTCACTATAGGGCGGCCGGGAATTCGTCGACTGGATCCGGTACCGAGGAGATCTGCC

GCCGCGATCGCC

ATGCCCCAAGAAGACATTCACTTTGGTTATCCCAGGAAGGGGCACAGACGCTCCTATGTCACTGCTGAAG AGGCCGCAGGGATCGGCATCCTGATCGTGGTCCTGGGGATTGCTCTGCTTATCGGCTGCTGGTACTGTAG AAGACGAAGTGGATACAGAACCTTGATGGACAAAAGGCGTCATATTGGTATTCAAAAAAACCTCAAGGGAA AGATGCTCATGTGAGAGCCCTGATCACCAGGACAGCCGACTGTCTTCTCAAGAGAAATCCCATCAGCCCG

TGGTTCCCAACGCTCCGCCTGCCTATGAGAAGCTCTCTTCACCGCCACCTTATTCACCC

**ACGCGT**ACGCGGCCGCTCGAGCAGAAACTCATCTCAGAAGAGGATCTGGCAGCAAATGATATCCTGGATT

ACAAGGATGACGACGATAAGGTTTAA

>MR221327 protein sequence **Protein Sequence:** 

Red=Cloning site Green=Tags(s)

MPQEDIHFGYPRKGHRRSYVTAEEAAGIGILIVVLGIALLIGCWYCRRRSGYRTLMDKRRHIGIQKTSRE

RCSCESPDHQDSRLSSQEKSHQPVVPNAPPAYEKLSSPPPYSP

**TRTRPL**EQKLISEEDLAANDILDYKDDDDK**V** 

**Restriction Sites:** Sgfl-Mlul



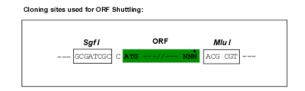
OriGene Technologies, Inc. 9620 Medical Center Drive, Ste 200

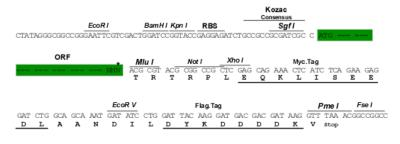
CN: techsupport@origene.cn

Rockville, MD 20850, US Phone: +1-888-267-4436 https://www.origene.com techsupport@origene.com EU: info-de@origene.com



#### **Cloning Scheme:**





<sup>\*</sup> The last codon before the Stop codon of the ORF

**ACCN:** NM\_029993

ORF Size: 342 bp

**OTI Disclaimer:** Due to the inherent nature of this plasmid, standard methods to replicate additional amounts

of DNA in E. coli are highly likely to result in mutations and/or rearrangements. Therefore, OriGene does not guarantee the capability to replicate this plasmid DNA. Additional amounts of DNA can be purchased from OriGene with batch-specific, full-sequence verification at a reduced cost. Please contact our customer care team at <a href="mailto:customercom">customercom</a> or by

calling 301.340.3188 option 3 for pricing and delivery.

The molecular sequence of this clone aligns with the gene accession number as a point of reference only. However, individual transcript sequences of the same gene can differ through naturally occurring variations (e.g. polymorphisms), each with its own valid existence. This clone is substantially in agreement with the reference, but a complete review of all prevailing

variants is recommended prior to use. More info

**OTI Annotation:** This clone was engineered to express the complete ORF with an expression tag. Expression

varies depending on the nature of the gene.

**Components:** The ORF clone is ion-exchange column purified and shipped in a 2D barcoded Matrix tube

containing 10ug of transfection-ready, dried plasmid DNA (reconstitute with 100 ul of water).



#### **Reconstitution Method:**

- 1. Centrifuge at 5,000xg for 5min.
- 2. Carefully open the tube and add 100ul of sterile water to dissolve the DNA.
- 3. Close the tube and incubate for 10 minutes at room temperature.
- 4. Briefly vortex the tube and then do a quick spin (less than 5000xg) to concentrate the liquid at the bottom.
- 5. Store the suspended plasmid at -20°C. The DNA is stable for at least one year from date of shipping when stored at -20°C.

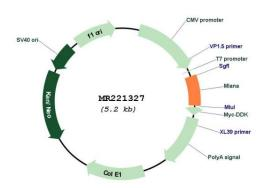
RefSeq: NM 029993.1, NP 084269.1

RefSeq Size: 461 bp
RefSeq ORF: 342 bp
Locus ID: 77836

**Cytogenetics:** 19 24.28 cM

MW: 12.8 kDa

# **Product images:**



Circular map for MR221327