

Product datasheet for MR220955L3

Gjc1 (NM_008122) Mouse Tagged Lenti ORF Clone

Product data:

Product Type: Expression Plasmids

Product Name: Gjc1 (NM_008122) Mouse Tagged Lenti ORF Clone

Tag: Myc-DDK

Symbol: Gjc1

Synonyms: C130009G16Rik; Cnx45; Cx45; Gja-7; Gja7

Mammalian Cell Puromycin

Selection:

Vector: pLenti-C-Myc-DDK-P2A-Puro (PS100092)

E. coli Selection: Chloramphenicol (34 ug/mL)

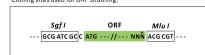
ORF Nucleotide The ORF insert of this clone is exactly the same as(MR220955).

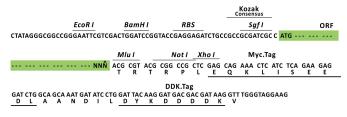
Sgfl-Mlul

Sequence:

Restriction Sites: Cloning Scheme:

Cloning sites used for ORF Shuttling:





 $[\]ensuremath{^*}$ The last codon before the Stop codon of the ORF.

ACCN: NM_008122

ORF Size: 1188 bp



OriGene Technologies, Inc. 9620 Medical Center Drive, Ste 200

Rockville, MD 20850, US Phone: +1-888-267-4436 https://www.origene.com techsupport@origene.com EU: info-de@origene.com

CN: techsupport@origene.cn



Gjc1 (NM_008122) Mouse Tagged Lenti ORF Clone - MR220955L3

OTI Disclaimer: The molecular sequence of this clone aligns with the gene accession number as a point of

reference only. However, individual transcript sequences of the same gene can differ through naturally occurring variations (e.g. polymorphisms), each with its own valid existence. This clone is substantially in agreement with the reference, but a complete review of all prevailing

variants is recommended prior to use. More info

OTI Annotation: This clone was engineered to express the complete ORF with an expression tag. Expression

varies depending on the nature of the gene.

Components: The ORF clone is ion-exchange column purified and shipped in a 2D barcoded Matrix tube

containing 10ug of transfection-ready, dried plasmid DNA (reconstitute with 100 ul of water).

Reconstitution Method: 1. Centrifuge at 5,000xg for 5min.

2. Carefully open the tube and add 100ul of sterile water to dissolve the DNA.

3. Close the tube and incubate for 10 minutes at room temperature.

4. Briefly vortex the tube and then do a quick spin (less than 5000xg) to concentrate the liquid

at the bottom.

5. Store the suspended plasmid at -20°C. The DNA is stable for at least one year from date of

shipping when stored at -20°C.

RefSeq: NM 008122.3, NP 032148.1

RefSeq Size: 2533 bp
RefSeq ORF: 1191 bp
Locus ID: 14615
UniProt ID: P28229
Cytogenetics: 11 E1

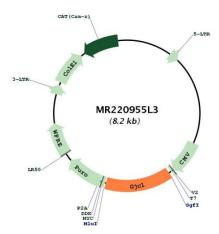
Gene Summary: One gap junction consists of a cluster of closely packed pairs of transmembrane channels,

the connexons, through which materials of low MW diffuse from one cell to a neighboring

cell.[UniProtKB/Swiss-Prot Function]



Product images:



Circular map for MR220955L3