

Product datasheet for MR220394L4

OriGene Technologies, Inc.

9620 Medical Center Drive, Ste 200 Rockville, MD 20850, US Phone: +1-888-267-4436 https://www.origene.com techsupport@origene.com EU: info-de@origene.com CN: techsupport@origene.cn

Snrnp70 (NM_009224) Mouse Tagged Lenti ORF Clone

Product data:

Product Type: Expression Plasmids

Product Name: Snrnp70 (NM_009224) Mouse Tagged Lenti ORF Clone

Tag: mGFP
Symbol: Snrnp70

Synonyms: 2700022N21Rik; 3200002N22Rik; Al325098; R74807; Rnu; Rnu1p70; Rnulp70; Sn; Snrp70; Sr;

Srnp70; U1-70; U1-70K

Mammalian Cell

Selection:

Puromycin

Vector: pLenti-C-mGFP-P2A-Puro (PS100093)

E. coli Selection: Chloramphenicol (34 ug/mL)

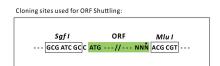
ORF Nucleotide

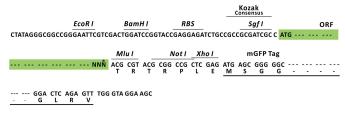
The ORF insert of this clone is exactly the same as(MR220394).

Sequence:

Restriction Sites: Sgfl-Mlul

Cloning Scheme:





^{*} The last codon before the Stop codon of the ORF.

ACCN: NM_009224 **ORF Size:** 1347 bp



Snrnp70 (NM_009224) Mouse Tagged Lenti ORF Clone - MR220394L4

OTI Disclaimer: The molecular sequence of this clone aligns with the gene accession number as a point of

reference only. However, individual transcript sequences of the same gene can differ through naturally occurring variations (e.g. polymorphisms), each with its own valid existence. This clone is substantially in agreement with the reference, but a complete review of all prevailing

variants is recommended prior to use. More info

OTI Annotation: This clone was engineered to express the complete ORF with an expression tag. Expression

varies depending on the nature of the gene.

Components: The ORF clone is ion-exchange column purified and shipped in a 2D barcoded Matrix tube

containing 10ug of transfection-ready, dried plasmid DNA (reconstitute with 100 ul of water).

Reconstitution Method: 1. Centrifuge at 5,000xg for 5min.

2. Carefully open the tube and add 100ul of sterile water to dissolve the DNA.

3. Close the tube and incubate for 10 minutes at room temperature.

4. Briefly vortex the tube and then do a quick spin (less than 5000xg) to concentrate the liquid

at the bottom.

5. Store the suspended plasmid at -20°C. The DNA is stable for at least one year from date of

shipping when stored at -20°C.

RefSeq: NM 009224.4, NP 033250.3

 RefSeq Size:
 1639 bp

 RefSeq ORF:
 1347 bp

 Locus ID:
 20637

 UniProt ID:
 Q62376

 Cytogenetics:
 7 29.28 cM

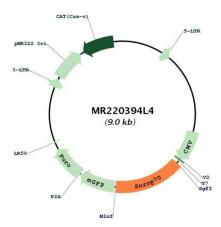
Gene Summary: This gene encodes a subunit of the U1 snRNP (small nuclear ribonucleic particle), one of at

least five snRNPs to comprise the spliceosome, which functions in processing of pre-mRNAs. The U1 snRNP has been shown to be important in defining the 5' splice site. Alternative

splicing results in multiple transcript variants. [provided by RefSeq, Nov 2014]



Product images:



Circular map for MR220394L4