

Product datasheet for MR219763

9620 Medical Center Drive, Ste 200 Rockville, MD 20850, US Phone: +1-888-267-4436 https://www.origene.com techsupport@origene.com

OriGene Technologies, Inc.

EU: info-de@origene.com CN: techsupport@origene.cn

Kirb1c (NM_001159904) Mouse Tagged ORF Clone

Product data:

Product Type: Expression Plasmids

Product Name: Klrb1c (NM_001159904) Mouse Tagged ORF Clone

Tag: Myc-DDK
Symbol: Klrb1c

Synonyms: Al462337; CD161; ly-55c; Ly-59; Ly55c; Ly59; Nk-1; Nk-1.2; NK-RP1; Nk1; NK1.1; Nk1.2; NKR-

P1.9

Mammalian Cell

Selection:


Neomycin

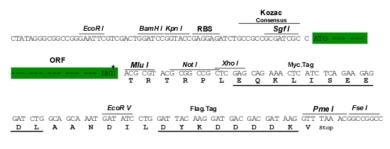
Vector: pCMV6-Entry (PS100001)

E. coli Selection: Kanamycin (25 ug/mL)

Restriction Sites: Sgfl-Mlul

Cloning Scheme:





^{*} The last codon before the Stop codon of the ORF

ACCN: NM_001159904

ORF Size: 813 bp

Kirb1c (NM_001159904) Mouse Tagged ORF Clone - MR219763

OTI Disclaimer: The molecular sequence of this clone aligns with the gene accession number as a point of

reference only. However, individual transcript sequences of the same gene can differ through naturally occurring variations (e.g. polymorphisms), each with its own valid existence. This clone is substantially in agreement with the reference, but a complete review of all prevailing

variants is recommended prior to use. More info

OTI Annotation: This clone was engineered to express the complete ORF with an expression tag. Expression

varies depending on the nature of the gene.

Components: The ORF clone is ion-exchange column purified and shipped in a 2D barcoded Matrix tube

containing 10ug of transfection-ready, dried plasmid DNA (reconstitute with 100 ul of water).

Reconstitution Method: 1. Centrifuge at 5,000xg for 5min.

2. Carefully open the tube and add 100ul of sterile water to dissolve the DNA.

3. Close the tube and incubate for 10 minutes at room temperature.

4. Briefly vortex the tube and then do a quick spin (less than 5000xg) to concentrate the liquid

at the bottom.

5. Store the suspended plasmid at -20°C. The DNA is stable for at least one year from date of

shipping when stored at -20°C.

RefSeq: <u>NM 001159904.1, NP 001153376.1</u>

 RefSeq Size:
 2641 bp

 RefSeq ORF:
 816 bp

 Locus ID:
 17059

 UniProt ID:
 P27814

Cytogenetics: 6 63.09 cM

MW: 30.7 kDa

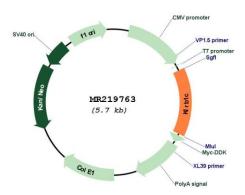
Gene Summary: Plays a stimulatory role on natural killer (NK) cells cytotoxicity. Activation by cross-linking of

the receptor induces Ca(2+) mobilization and interferon-gamma production.

[UniProtKB/Swiss-Prot Function]



Product images:



Circular map for MR219763