

Product datasheet for MR219509L3

Col25a1 (NM_029838) Mouse Tagged Lenti ORF Clone

Product data:

Product Type: Expression Plasmids

Product Name: Col25a1 (NM_029838) Mouse Tagged Lenti ORF Clone

Tag: Myc-DDK
Symbol: Col25a1

Synonyms: 2700062B08Rik; CLAC-P

Mammalian Cell Puromycin

Selection:

Vector: pLenti-C-Myc-DDK-P2A-Puro (PS100092)

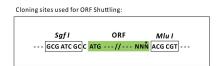
E. coli Selection: Chloramphenicol (34 ug/mL)

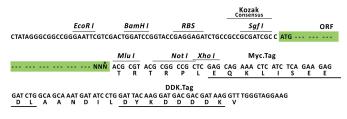
ORF Nucleotide The ORF insert of this clone is exactly the same as(MR219509).

Sequence:

Restriction Sites: Sgfl-Mlul

Cloning Scheme:





^{*} The last codon before the Stop codon of the ORF.

ACCN: NM_029838

ORF Size: 1998 bp



OriGene Technologies, Inc. 9620 Medical Center Drive, Ste 200

CN: techsupport@origene.cn

Rockville, MD 20850, US Phone: +1-888-267-4436 https://www.origene.com techsupport@origene.com EU: info-de@origene.com



Col25a1 (NM_029838) Mouse Tagged Lenti ORF Clone - MR219509L3

OTI Disclaimer: The molecular sequence of this clone aligns with the gene accession number as a point of

reference only. However, individual transcript sequences of the same gene can differ through naturally occurring variations (e.g. polymorphisms), each with its own valid existence. This clone is substantially in agreement with the reference, but a complete review of all prevailing

variants is recommended prior to use. More info

OTI Annotation: This clone was engineered to express the complete ORF with an expression tag. Expression

varies depending on the nature of the gene.

Components: The ORF clone is ion-exchange column purified and shipped in a 2D barcoded Matrix tube

containing 10ug of transfection-ready, dried plasmid DNA (reconstitute with 100 ul of water).

Reconstitution Method: 1. Centrifuge at 5,000xg for 5min.

2. Carefully open the tube and add 100ul of sterile water to dissolve the DNA.

3. Close the tube and incubate for 10 minutes at room temperature.

4. Briefly vortex the tube and then do a quick spin (less than 5000xg) to concentrate the liquid

at the bottom.

5. Store the suspended plasmid at -20°C. The DNA is stable for at least one year from date of

shipping when stored at -20°C.

RefSeq: <u>NM 029838.4</u>, <u>NP 084114.2</u>

 RefSeq Size:
 2637 bp

 RefSeq ORF:
 2001 bp

 Locus ID:
 77018

 UniProt ID:
 Q99MQ5

Cytogenetics: 3 G3

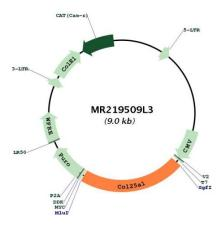
Gene Summary: Inhibits fibrillization of amyloid-beta peptide during the elongation phase. Has also been

shown to assemble amyloid fibrils into protease-resistant aggregates. Binds heparin (By

similarity).[UniProtKB/Swiss-Prot Function]



Product images:



Circular map for MR219509L3