

Product datasheet for MR218590L4

OriGene Technologies, Inc.

9620 Medical Center Drive, Ste 200 Rockville, MD 20850, US Phone: +1-888-267-4436 https://www.origene.com techsupport@origene.com EU: info-de@origene.com CN: techsupport@origene.cn

Hmha1 (Arhgap45) (NM_001142701) Mouse Tagged Lenti ORF Clone

Product data:

Product Type: Expression Plasmids

Product Name: Hmha1 (Arhgap45) (NM 001142701) Mouse Tagged Lenti ORF Clone

Tag: mGFP

Symbol: Arhgap45

Synonyms: 6330406L22Rik; AW539505; Ha-1; Hmha1

Mammalian Cell

Selection:

Puromycin

Vector: pLenti-C-mGFP-P2A-Puro (PS100093)

E. coli Selection: Chloramphenicol (34 ug/mL)

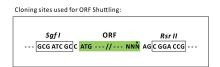
ORF Nucleotide

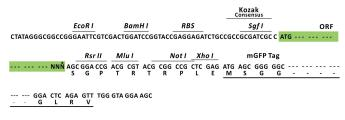
The ORF insert of this clone is exactly the same as(MR218590).

Sequence:

Restriction Sites: Sgfl-Rsrll

Cloning Scheme:





^{*} The last codon before the Stop codon of the ORF

ACCN: NM_001142701

ORF Size: 3348 bp





Hmha1 (Arhgap45) (NM_001142701) Mouse Tagged Lenti ORF Clone - MR218590L4

OTI Disclaimer: The molecular sequence of this clone aligns with the gene accession number as a point of

reference only. However, individual transcript sequences of the same gene can differ through naturally occurring variations (e.g. polymorphisms), each with its own valid existence. This clone is substantially in agreement with the reference, but a complete review of all prevailing

variants is recommended prior to use. More info

OTI Annotation: This clone was engineered to express the complete ORF with an expression tag. Expression

varies depending on the nature of the gene.

Components: The ORF clone is ion-exchange column purified and shipped in a 2D barcoded Matrix tube

containing 10ug of transfection-ready, dried plasmid DNA (reconstitute with 100 ul of water).

Reconstitution Method: 1. Centrifuge at 5,000xg for 5min.

2. Carefully open the tube and add 100ul of sterile water to dissolve the DNA.

3. Close the tube and incubate for 10 minutes at room temperature.

4. Briefly vortex the tube and then do a quick spin (less than 5000xg) to concentrate the liquid

at the bottom.

5. Store the suspended plasmid at -20°C. The DNA is stable for at least one year from date of

shipping when stored at -20°C.

RefSeq: <u>NM 001142701.1</u>, <u>NP 001136173.1</u>

RefSeq Size: 3928 bp
RefSeq ORF: 3351 bp
Locus ID: 70719
UniProt ID: Q3TBD2
Cytogenetics: 10 C1

Gene Summary: Contains a GTPase activator for the Rho-type GTPases (RhoGAP) domain that would be able

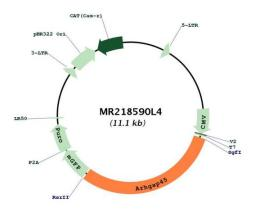
to negatively regulate the actin cytoskeleton as well as cell spreading. However, also contains

N-terminally a BAR-domin which is able to play an autoinhibitory effect on this RhoGAP

activity.[UniProtKB/Swiss-Prot Function]



Product images:



Circular map for MR218590L4