

Product datasheet for MR218343L4

Mmp20 (NM_013903) Mouse Tagged Lenti ORF Clone

Product data:

Product Type: Expression Plasmids

Product Name: Mmp20 (NM_013903) Mouse Tagged Lenti ORF Clone

Tag: mGFP Symbol: Mmp20

Mammalian Cell Puromycin

Selection:

Vector: pLenti-C-mGFP-P2A-Puro (PS100093)

E. coli Selection: Chloramphenicol (34 ug/mL)

ORF Nucleotide The ORF insert of th

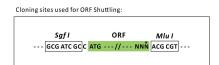
Sequence:


ACCN:

The ORF insert of this clone is exactly the same as(MR218343).

Restriction Sites: Sgfl-Mlul

Cloning Scheme:





NM_013903

ORF Size: 1449 bp



OriGene Technologies, Inc. 9620 Medical Center Drive, Ste 200

CN: techsupport@origene.cn

Rockville, MD 20850, US Phone: +1-888-267-4436 https://www.origene.com techsupport@origene.com EU: info-de@origene.com



Mmp20 (NM_013903) Mouse Tagged Lenti ORF Clone - MR218343L4

OTI Disclaimer: The molecular sequence of this clone aligns with the gene accession number as a point of

reference only. However, individual transcript sequences of the same gene can differ through naturally occurring variations (e.g. polymorphisms), each with its own valid existence. This clone is substantially in agreement with the reference, but a complete review of all prevailing

variants is recommended prior to use. More info

OTI Annotation: This clone was engineered to express the complete ORF with an expression tag. Expression

varies depending on the nature of the gene.

Components: The ORF clone is ion-exchange column purified and shipped in a 2D barcoded Matrix tube

containing 10ug of transfection-ready, dried plasmid DNA (reconstitute with 100 ul of water).

Reconstitution Method: 1. Centrifuge at 5,000xg for 5min.

2. Carefully open the tube and add 100ul of sterile water to dissolve the DNA.

3. Close the tube and incubate for 10 minutes at room temperature.

4. Briefly vortex the tube and then do a quick spin (less than 5000xg) to concentrate the liquid

at the bottom.

5. Store the suspended plasmid at -20°C. The DNA is stable for at least one year from date of

shipping when stored at -20°C.

RefSeq: <u>NM 013903.2</u>, <u>NP 038931.1</u>

 RefSeq Size:
 3276 bp

 RefSeq ORF:
 1449 bp

 Locus ID:
 30800

 UniProt ID:
 P57748

Cytogenetics: 9 A1

Gene Summary: This gene encodes a member of the matrix metalloproteinase family of zinc-dependent

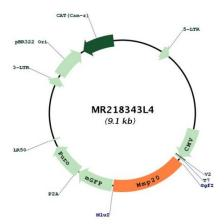
endopeptidases capable of degrading extracellular matrix proteins. This gene is expressed specifically in the ameloblasts and odontoblasts, and the encoded protein is an inactive zymogen that requires proteolytic removal of a N-terminal propeptide to become

enzymatically active. Mice lacking the encoded protein display an amelogenesis imperfecta

phenotype. [provided by RefSeq, Oct 2015]



Product images:



Circular map for MR218343L4