

Product datasheet for MR217562

Nip7 (NM 001164472) Mouse Tagged ORF Clone

Product data:

Product Type: Expression Plasmids

Product Name: Nip7 (NM_001164472) Mouse Tagged ORF Clone

Tag: Myc-DDK

Symbol: Nip7

Synonyms: 1110017C15Rik; 6330509M23Rik; AA408773; AA410017; PEachy

Vector: pCMV6-Entry (PS100001)

E. coli Selection: Kanamycin (25 ug/mL)

Cell Selection: Neomycin

ORF Nucleotide >MR217562 representing NM_001164472
Sequence: Red=Cloning site Blue=ORF Green=Tags(s)

TTTTGTAATACGACTCACTATAGGGCCGGCCGGGAATTCGTCGACTGGATCCGGTACCGAGGAGATCTGCC

GCCGCGATCGCC

ATGAGGCCCTTGACTGAAGAAGAGACCCGGGTCATGTTTGAGAAGATCGCGAAGTACATCGGAGAGAACC
TTCAACTCCTAGTGGACAGACCCGACGGCACGTACTGTTTCCGGCTGCACAACGACCGAGTGTACTATGT
GAGTGAGATGATGCTGAAGCTGGCCGCCAACATCTCCGGAGACAAGCTCGTGTCGCTGGGGACGTGTTTT
GGGAAGTTTACCAAGACCCACAAGTTCCGCTTGCACGTGACAGCTCTGGATTACCTGGCCCCCTATGCCA
AGGGTTTTGGGGTGGCAGCAAAGTCTACCCAAGACTGCCGAAAAGTGGACCCCATGGCAATTGTGGTGTT

CCACCAAGCAGACATTGGGGAGTACGTACGCCATGAAGAGACACTGACT

ACGCGTACGCGGCCGCTCGAGCAGAAACTCATCTCAGAAGAGGATCTGGCAGCAAATGATATCCTGGATT

ACAAGGATGACGACGATAAGGTTTAA

Protein Sequence: >MR217562 representing NM_001164472

Red=Cloning site Green=Tags(s)

MRPLTEEETRVMFEKIAKYIGENLQLLVDRPDGTYCFRLHNDRVYYVSEMMLKLAANISGDKLVSLGTCF

GKFTKTHKFRLHVTALDYLAPYAKGFGVAAKSTQDCRKVDPMAIVVFHQADIGEYVRHEETLT

TRTRPLEQKLISEEDLAANDILDYKDDDDK**V**

Restriction Sites: Sgfl-Mlul



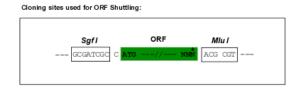
OriGene Technologies, Inc. 9620 Medical Center Drive, Ste 200

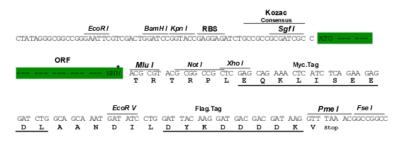
CN: techsupport@origene.cn

Rockville, MD 20850, US Phone: +1-888-267-4436 https://www.origene.com techsupport@origene.com EU: info-de@origene.com



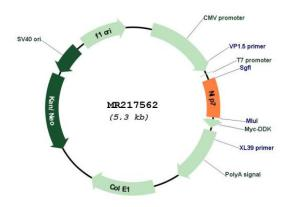
Cloning Scheme:





^{*} The last codon before the Stop codon of the ORF

Plasmid Map:



ACCN: NM_001164472

ORF Size: 399 bp

OTI Disclaimer: The molecular sequence of this clone aligns with the gene accession number as a point of

reference only. However, individual transcript sequences of the same gene can differ through naturally occurring variations (e.g. polymorphisms), each with its own valid existence. This clone is substantially in agreement with the reference, but a complete review of all prevailing

variants is recommended prior to use. More info

OTI Annotation: This clone was engineered to express the complete ORF with an expression tag. Expression

varies depending on the nature of the gene.

Components: The ORF clone is ion-exchange column purified and shipped in a 2D barcoded Matrix tube

containing 10ug of transfection-ready, dried plasmid DNA (reconstitute with 100 ul of water).

Reconstitution Method: 1. Centrifuge at 5,000xg for 5min.

2. Carefully open the tube and add 100ul of sterile water to dissolve the DNA.

3. Close the tube and incubate for 10 minutes at room temperature.

4. Briefly vortex the tube and then do a quick spin (less than 5000xg) to concentrate the liquid

at the bottom.

5. Store the suspended plasmid at -20°C. The DNA is stable for at least one year from date of

shipping when stored at -20°C.

RefSeq: <u>NM 001164472.1</u>, <u>NP 001157944.1</u>

RefSeq Size: 2895 bp
RefSeq ORF: 402 bp
Locus ID: 66164
Cytogenetics: 8 D3

MW: 15.7 kDa

Gene Summary: Required for proper 34S pre-rRNA processing and 60S ribosome subunit assembly.

[UniProtKB/Swiss-Prot Function]