

## **Product datasheet for MR217498**

## Cst12 (NM\_027054) Mouse Tagged ORF Clone

## **Product data:**

**Product Type:** Expression Plasmids

**Product Name:** Cst12 (NM\_027054) Mouse Tagged ORF Clone

Tag: Myc-DDK

Symbol: Cst12

Synonyms: 1700006F03Rik; CRES3

Mammalian Cell

Selection:

Neomycin

Vector:pCMV6-Entry (PS100001)E. coli Selection:Kanamycin (25 ug/mL)

ORF Nucleotide >MR217498 representing NM\_027054

Sequence: Red=Cloning site Blue=ORF Green=Tags(s)

TTTTGTAATACGACTCACTATAGGGCGGCCGGGAATTCGTCGACTGGATCCGGTACCGAGGAGATCTGCC

GCCGCGATCGCC

**ACGCGT**ACGCGGCCGCTCGAGCAGAAACTCATCTCAGAAGAGGATCTGGCAGCAAATGATATCCTGGATT

ACAAGGATGACGACGATAAGGTTTAA

Protein Sequence: >MR217498 representing NM\_027054

ACT

Red=Cloning site Green=Tags(s)

MYSQLSVPTLKTAMLWKSVLSVALIVLGIHDCSFKFLEIDKNEEEFAISVEHVVFHFNENQDDDFAYKFL RVRRSLRQKYTLKYLVDLEMGRTLCGKYDEDIDNCPLQEGPGERKVRCTYIVETEAWVTKFTILNSTCVQ

Т

TRTRPLEQKLISEEDLAANDILDYKDDDDKV

**Chromatograms:** https://cdn.origene.com/chromatograms/mm9052 a06.zip



**OriGene Technologies, Inc.** 9620 Medical Center Drive, Ste 200

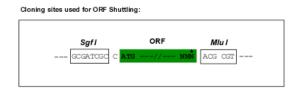
CN: techsupport@origene.cn

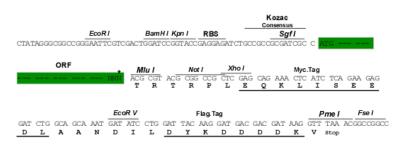
Rockville, MD 20850, US Phone: +1-888-267-4436 https://www.origene.com techsupport@origene.com EU: info-de@origene.com



**Restriction Sites:** Sgfl-Mlul

**Cloning Scheme:** 





<sup>\*</sup> The last codon before the Stop codon of the ORF

ACCN: NM 027054

ORF Size: 423 bp

**OTI Disclaimer:** The molecular sequence of this clone aligns with the gene accession number as a point of

reference only. However, individual transcript sequences of the same gene can differ through naturally occurring variations (e.g. polymorphisms), each with its own valid existence. This clone is substantially in agreement with the reference, but a complete review of all prevailing

variants is recommended prior to use. More info

**OTI Annotation:** This clone was engineered to express the complete ORF with an expression tag. Expression

varies depending on the nature of the gene.

**Components:** The ORF clone is ion-exchange column purified and shipped in a 2D barcoded Matrix tube

containing 10ug of transfection-ready, dried plasmid DNA (reconstitute with 100 ul of water).

**Reconstitution Method:** 1. Centrifuge at 5,000xg for 5min.

2. Carefully open the tube and add 100ul of sterile water to dissolve the DNA.

3. Close the tube and incubate for 10 minutes at room temperature.

4. Briefly vortex the tube and then do a quick spin (less than 5000xg) to concentrate the liquid

at the bottom.

5. Store the suspended plasmid at -20°C. The DNA is stable for at least one year from date of

shipping when stored at -20°C.

RefSeq: <u>NM 027054.1</u>, <u>NP 081330.1</u>

RefSeq Size: 546 bp RefSeq ORF: 426 bp Locus ID: 69362



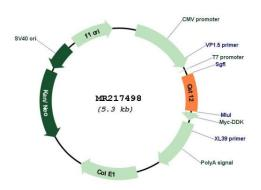
UniProt ID: Q9DAN8

**Cytogenetics:** 2 G3

**MW:** 16.9 kDa

**Gene Summary:** May play a specialized role in spermatogenesis.[UniProtKB/Swiss-Prot Function]

## **Product images:**



Circular map for MR217498