

Product datasheet for MR216888L3

OriGene Technologies, Inc.

9620 Medical Center Drive, Ste 200 Rockville, MD 20850, US Phone: +1-888-267-4436 https://www.origene.com techsupport@origene.com EU: info-de@origene.com CN: techsupport@origene.cn

Med23 (NM_001166416) Mouse Tagged Lenti ORF Clone

Product data:

Product Type: Expression Plasmids

Product Name: Med23 (NM 001166416) Mouse Tagged Lenti ORF Clone

Tag: Myc-DDK
Symbol: Med23

Synonyms: 130kDa; 3000002A17Rik; Crsp3; ESTM7; mKIAA1216; Sur2; X83317

Mammalian Cell Puromycin

Selection:

Vector: pLenti-C-Myc-DDK-P2A-Puro (PS100092)

E. coli Selection: Chloramphenicol (34 ug/mL)

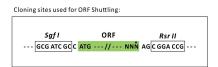
ORF Nucleotide The ORF insert of this clo

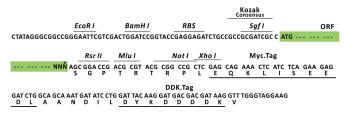
Sequence:

The ORF insert of this clone is exactly the same as(MR216888).

Restriction Sites: Sgfl-Rsrll

Cloning Scheme:





st The last codon before the Stop codon of the ORF.

ACCN: NM_001166416

ORF Size: 4128 bp





Med23 (NM_001166416) Mouse Tagged Lenti ORF Clone - MR216888L3

OTI Disclaimer: The molecular sequence of this clone aligns with the gene accession number as a point of

reference only. However, individual transcript sequences of the same gene can differ through naturally occurring variations (e.g. polymorphisms), each with its own valid existence. This clone is substantially in agreement with the reference, but a complete review of all prevailing

variants is recommended prior to use. More info

OTI Annotation: This clone was engineered to express the complete ORF with an expression tag. Expression

varies depending on the nature of the gene.

Components: The ORF clone is ion-exchange column purified and shipped in a 2D barcoded Matrix tube

containing 10ug of transfection-ready, dried plasmid DNA (reconstitute with 100 ul of water).

Reconstitution Method: 1. Centrifuge at 5,000xg for 5min.

2. Carefully open the tube and add 100ul of sterile water to dissolve the DNA.

3. Close the tube and incubate for 10 minutes at room temperature.

4. Briefly vortex the tube and then do a quick spin (less than 5000xg) to concentrate the liquid

at the bottom.

5. Store the suspended plasmid at -20°C. The DNA is stable for at least one year from date of

shipping when stored at -20°C.

RefSeq: <u>NM 001166416.1, NP 001159888.1</u>

 RefSeq Size:
 4946 bp

 RefSeq ORF:
 4131 bp

 Locus ID:
 70208

 UniProt ID:
 Q80YQ2

Cytogenetics: 10

Gene Summary: Component of the Mediator complex, a coactivator involved in the regulated transcription of

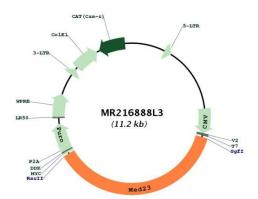
nearly all RNA polymerase II-dependent genes. Mediator functions as a bridge to convey information from gene-specific regulatory proteins to the basal RNA polymerase II transcription machinery. Mediator is recruited to promoters by direct interactions with regulatory proteins and serves as a scaffold for the assembly of a functional pre-initiation complex with RNA polymerase II and the general transcription factors (By similarity). Also required for transcriptional activation subsequent to the assembly of the pre-initiation complex. Required for transcriptional activation by adenovirus E1A protein. Required for

ELK1-dependent transcriptional activation in response to activated Ras signaling.

[UniProtKB/Swiss-Prot Function]



Product images:



Circular map for MR216888L3