

## **Product datasheet for MR216687**

# Nr2c2ap (NM 001025587) Mouse Tagged ORF Clone

**Product data:** 

**Product Type:** Expression Plasmids

Product Name: Nr2c2ap (NM\_001025587) Mouse Tagged ORF Clone

Tag: Myc-DDK
Symbol: Nr2c2ap

Synonyms: 2310073E15Rik

Vector:pCMV6-Entry (PS100001)E. coli Selection:Kanamycin (25 ug/mL)

Cell Selection: Neomycin

ORF Nucleotide >MR216687 representing NM\_001025587
Sequence: Red=Cloning site Blue=ORF Green=Tags(s)

TTTTGTAATACGACTCACTATAGGGCCGGCCGGGAATTCGTCGACTGGATCCGGTACCGAGGAGATCTGCC

GCCGCGATCGCC

ATGACTCAGTCTTTGGTTTGTCCGGACACTGTGAGCAGGGTCAGTTCTGTGCTCAATCGCAACAGCCGGC
AATTTGGAAAGAAACATCTTTTTGACCAGGATGAAGAGACGTGCTGGAACTCTGACCAGGGCCCCTCCCA
GTGGGTGTCACTCGAGTTTCCCCAGTGTGTTCAGATCACACAGCTGCAGGTGCAGTTCCAGGGTGGCTTC
TCCAGTCGCCACAGCTGCCTGGAAGGTTCACGGGGTGGGGAGGCACTCAGCAAGATTGTAGATTTCTACC
CTGAGGACACCAATGCCCTTCAGCTTCTCCATCCCCACAATGGAGGTGGACCGACTGAAGTTGACTTT

**ACGCGT**ACGCGGCCGCTCGAGCAGAAACTCATCTCAGAAGAGGATCTGGCAGCAAATGATATCCTGGATT

ACAAGGATGACGACGATAAGGTTTAA

Protein Sequence: >MR216687 representing NM\_001025587

Red=Cloning site Green=Tags(s)

MTQSLVCPDTVSRVSSVLNRNSRQFGKKHLFDQDEETCWNSDQGPSQWVSLEFPQCVQITQLQVQFQGGF

SSRHSCLEGSRGGEALSKIVDFYPEDTNALQLLHPHNGGGPTEVDF

TRTRPLEQKLISEEDLAANDILDYKDDDDKV

**Restriction Sites:** Sgfl-Mlul



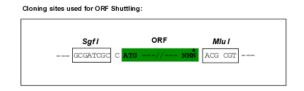
**OriGene Technologies, Inc.** 9620 Medical Center Drive, Ste 200

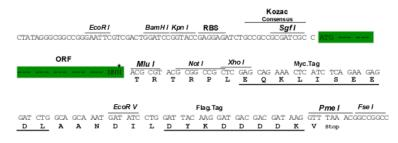
CN: techsupport@origene.cn

Rockville, MD 20850, US Phone: +1-888-267-4436 https://www.origene.com techsupport@origene.com EU: info-de@origene.com



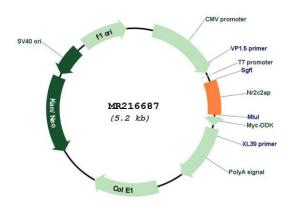
#### **Cloning Scheme:**





<sup>\*</sup> The last codon before the Stop codon of the ORF

### Plasmid Map:



**ACCN:** NM\_001025587

ORF Size: 348 bp

OTI Disclaimer: The molecular sequence of this clone aligns with the gene accession number as a point of

reference only. However, individual transcript sequences of the same gene can differ through naturally occurring variations (e.g. polymorphisms), each with its own valid existence. This clone is substantially in agreement with the reference, but a complete review of all prevailing

variants is recommended prior to use. More info

## Nr2c2ap (NM\_001025587) Mouse Tagged ORF Clone - MR216687

**OTI Annotation:** This clone was engineered to express the complete ORF with an expression tag. Expression

varies depending on the nature of the gene.

Components: The ORF clone is ion-exchange column purified and shipped in a 2D barcoded Matrix tube

containing 10ug of transfection-ready, dried plasmid DNA (reconstitute with 100 ul of water).

**Reconstitution Method:** 1. Centrifuge at 5,000xg for 5min.

2. Carefully open the tube and add 100ul of sterile water to dissolve the DNA.

3. Close the tube and incubate for 10 minutes at room temperature.

4. Briefly vortex the tube and then do a quick spin (less than 5000xg) to concentrate the liquid

at the bottom.

5. Store the suspended plasmid at -20°C. The DNA is stable for at least one year from date of

shipping when stored at -20°C.

RefSeq: <u>NM 001025587.2</u>, <u>NP 001020758.1</u>

 RefSeq Size:
 1182 bp

 RefSeq ORF:
 351 bp

 Locus ID:
 75692

 UniProt ID:
 Q3TV70

 Cytogenetics:
 8 B3.3

 MW:
 13.4 kDa

**Gene Summary:** May act as a repressor of NR2C2-mediated transactivation by suppressing the binding

between NR2C2/TR4 and the TR4-response element in target genes.[UniProtKB/Swiss-Prot

Function]