

### **Product datasheet for MR216428L4**

# datachast for MD24642014

## Parp8 (NM\_001081009) Mouse Tagged Lenti ORF Clone

### **Product data:**

**Product Type:** Expression Plasmids

**Product Name:** Parp8 (NM\_001081009) Mouse Tagged Lenti ORF Clone

Tag: mGFP Symbol: Parp8

**Synonyms:** 2810430O08Rik; ARTD16; D13Ertd275e

Mammalian Cell Puromycin

Selection:

**Vector:** pLenti-C-mGFP-P2A-Puro (PS100093)

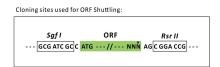
E. coli Selection: Chloramphenicol (34 ug/mL)

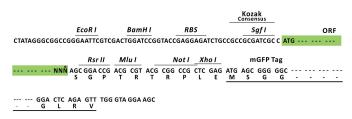
ORF Nucleotide The ORF insert of this clone is exactly the same as(MR216428).

Sequence:

Restriction Sites: Sgfl-Rsrll

**Cloning Scheme:** 





<sup>\*</sup> The last codon before the Stop codon of the ORF.



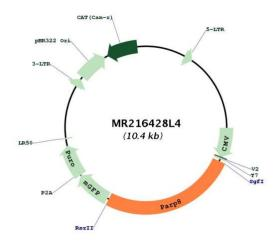
**OriGene Technologies, Inc.** 9620 Medical Center Drive, Ste 200

CN: techsupport@origene.cn

Rockville, MD 20850, US Phone: +1-888-267-4436 https://www.origene.com techsupport@origene.com EU: info-de@origene.com



#### Plasmid Map:



**ACCN:** NM\_001081009

ORF Size: 2673 bp

**OTI Disclaimer:** The molecular sequence of this clone aligns with the gene accession number as a point of

reference only. However, individual transcript sequences of the same gene can differ through naturally occurring variations (e.g. polymorphisms), each with its own valid existence. This clone is substantially in agreement with the reference, but a complete review of all prevailing

variants is recommended prior to use. More info

**OTI Annotation:** This clone was engineered to express the complete ORF with an expression tag. Expression

varies depending on the nature of the gene.

**Components:** The ORF clone is ion-exchange column purified and shipped in a 2D barcoded Matrix tube

containing 10ug of transfection-ready, dried plasmid DNA (reconstitute with 100 ul of water).

**Reconstitution Method:** 1. Centrifuge at 5,000xg for 5min.

2. Carefully open the tube and add 100ul of sterile water to dissolve the DNA.

3. Close the tube and incubate for 10 minutes at room temperature.

4. Briefly vortex the tube and then do a quick spin (less than 5000xg) to concentrate the liquid

at the bottom.

5. Store the suspended plasmid at -20°C. The DNA is stable for at least one year from date of

shipping when stored at -20°C.

RefSeq: <u>NM 001081009.1</u>, <u>NP 001074478.1</u>

**RefSeq Size:** 3088 bp **RefSeq ORF:** 2676 bp



### Parp8 (NM\_001081009) Mouse Tagged Lenti ORF Clone - MR216428L4

 Locus ID:
 52552

 UniProt ID:
 Q3UD82

 Cytogenetics:
 13 65.32 cM

**Gene Summary:** Mono-ADP-ribosyltransferase that mediates mono-ADP-ribosylation of target proteins.

[UniProtKB/Swiss-Prot Function]