

Product datasheet for MR215871

Sptssb (NM_001164210) Mouse Tagged ORF Clone

Product data:

Product Type: Expression Plasmids

Product Name: Sptssb (NM_001164210) Mouse Tagged ORF Clone

Tag: Myc-DDK
Symbol: Sptssb

Synonyms: 1110032A04Rik; ADMP; Sssptb

Mammalian Cell

Selection:

Neomycin

Vector:pCMV6-Entry (PS100001)E. coli Selection:Kanamycin (25 ug/mL)

ORF Nucleotide >MR215871 representing NM_001164210 Sequence: Red=Cloning site Blue=ORF Green=Tags(s)

TTTTGTAATACGACTCACTATAGGGCGGCCGGGAATTCGTCGACTGGATCCGGTACCGAGGAGATCTGCC

GCCGCGATCGCC

ATGGATTTCAAGCGCGTGAAGGAGTATTTTGCCTGGCTCTATTATCAATACCAGATCATCACCTGCTGTGCTGTCATGGAGCCTTTGGGAACAATCGATGCTCAACACCCATCATACTGACCATTGTGGCTATGCTGGTATACACTGCCTATGTCTCCAACACTCCGCCTGGCTTGGGAATTTTTCTCCAAAATATGTGGCTAT

GACAGTTCCATTTCTAAC

ACGCGTACGCGGCCGCTCGAGCAGAAACTCATCTCAGAAGAGGATCTGGCAGCAAATGATATCCTGGATT

ACAAGGATGACGACGATAAGGTTTAA

Protein Sequence: >MR215871 representing NM_001164210

Red=Cloning site Green=Tags(s)

MDFKRVKEYFAWLYYQYQIITCCAVMEPWEQSMLNTIILTIVAMVVYTAYVFIPIHIRLAWEFFSKICGY

DSSISN

TRTRPLEQKLISEEDLAANDILDYKDDDDKV

Restriction Sites: Sgfl-Mlul



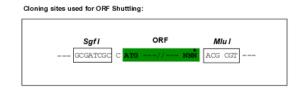
OriGene Technologies, Inc. 9620 Medical Center Drive, Ste 200

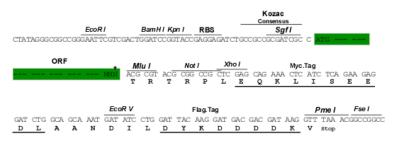
CN: techsupport@origene.cn

Rockville, MD 20850, US Phone: +1-888-267-4436 https://www.origene.com techsupport@origene.com EU: info-de@origene.com



Cloning Scheme:





^{*} The last codon before the Stop codon of the ORF

ACCN: NM_001164210

ORF Size: 228 bp

OTI Disclaimer: The molecular sequence of this clone aligns with the gene accession number as a point of

reference only. However, individual transcript sequences of the same gene can differ through naturally occurring variations (e.g. polymorphisms), each with its own valid existence. This clone is substantially in agreement with the reference, but a complete review of all prevailing

variants is recommended prior to use. More info

OTI Annotation: This clone was engineered to express the complete ORF with an expression tag. Expression

varies depending on the nature of the gene.

Components: The ORF clone is ion-exchange column purified and shipped in a 2D barcoded Matrix tube

containing 10ug of transfection-ready, dried plasmid DNA (reconstitute with 100 ul of water).

Reconstitution Method: 1. Centrifuge at 5,000xg for 5min.

2. Carefully open the tube and add 100ul of sterile water to dissolve the DNA.

3. Close the tube and incubate for 10 minutes at room temperature.

4. Briefly vortex the tube and then do a quick spin (less than 5000xg) to concentrate the liquid

at the bottom.

5. Store the suspended plasmid at -20°C. The DNA is stable for at least one year from date of

shipping when stored at -20°C.

RefSeq: <u>NM 001164210.2</u>

RefSeq Size: 1786 bp **RefSeq ORF:** 231 bp



Locus ID: 66183 UniProt ID: <u>Q925E8</u>

Cytogenetics: 3 E2

MW: 9.6 kDa

Gene Summary: Stimulates the activity of serine palmitoyltransferase (SPT). The composition of the serine

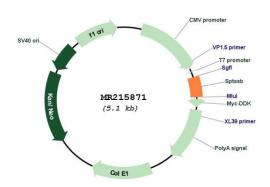
palmitoyltransferase (SPT) complex determines the substrate preference, complexes with this

subunit showing a clear preference for longer acyl-CoAs. The SPTLC1-SPTLC2-SPTSSB

complex shows a strong preference for C18-CoA substrate, while the SPTLC1-SPTLC3-SPTSSB isozyme displays an ability to use a broader range of acyl-CoAs, without apparent preference.

[UniProtKB/Swiss-Prot Function]

Product images:



Circular map for MR215871