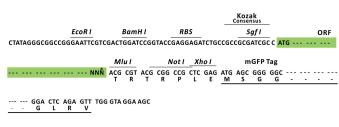


# Product datasheet for MR214116L4

### Gm648 (NM\_001033372) Mouse Tagged Lenti ORF Clone

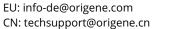
#### **Product data:**

Product Type:	Expression Plasmids
Product Name:	Gm648 (NM_001033372) Mouse Tagged Lenti ORF Clone
Tag:	mGFP
Symbol:	Gm648
Mammalian Cell Selection:	Puromycin
Vector:	pLenti-C-mGFP-P2A-Puro (PS100093)
E. coli Selection:	Chloramphenicol (34 ug/mL)
ORF Nucleotide Sequence:	The ORF insert of this clone is exactly the same as(MR214116).
<b>Restriction Sites:</b>	Sgfl-Mlul
Cloning Scheme:	
	Cloning sites used for ORF Shuttling:
	Sgf I         ORF         Mlu I            GCG ATC GC         ATG        //         NNN         ACG CGT



\* The last codon before the Stop codon of the ORF.

ACCN: ORF Size: NM\_001033372 639 bp



**OriGene Technologies, Inc.** 

Rockville, MD 20850, US Phone: +1-888-267-4436

https://www.origene.com techsupport@origene.com

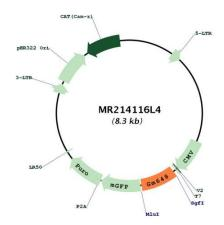
9620 Medical Center Drive, Ste 200

View online »

This product is to be used for laboratory only. Not for diagnostic or therapeutic use. ©2024 OriGene Technologies, Inc., 9620 Medical Center Drive, Ste 200, Rockville, MD 20850, US

	5m648 (NM_001033372) Mouse Tagged Lenti ORF Clone – MR214116L4
OTI Disclaimer:	The molecular sequence of this clone aligns with the gene accession number as a point of reference only. However, individual transcript sequences of the same gene can differ through naturally occurring variations (e.g. polymorphisms), each with its own valid existence. This clone is substantially in agreement with the reference, but a complete review of all prevailing variants is recommended prior to use. <u>More info</u>
OTI Annotation:	This clone was engineered to express the complete ORF with an expression tag. Expression varies depending on the nature of the gene.
Components:	The ORF clone is ion-exchange column purified and shipped in a 2D barcoded Matrix tube containing 10ug of transfection-ready, dried plasmid DNA (reconstitute with 100 ul of water).
Reconstitution Me	<ul> <li>thod: 1. Centrifuge at 5,000xg for 5min.</li> <li>2. Carefully open the tube and add 100ul of sterile water to dissolve the DNA.</li> <li>3. Close the tube and incubate for 10 minutes at room temperature.</li> <li>4. Briefly vortex the tube and then do a quick spin (less than 5000xg) to concentrate the liquid at the bottom.</li> <li>5. Store the suspended plasmid at -20°C. The DNA is stable for at least one year from date of shipping when stored at -20°C.</li> </ul>
RefSeq:	<u>NM 001033372.2, NP 001028544.1</u>
RefSeq Size:	1040 bp
RefSeq ORF:	642 bp
Locus ID:	270599
Cytogenetics:	X A5

## Product images:



Circular map for MR214116L4

This product is to be used for laboratory only. Not for diagnostic or therapeutic use. ©2024 OriGene Technologies, Inc., 9620 Medical Center Drive, Ste 200, Rockville, MD 20850, US