

Product datasheet for MR213280

9620 Medical Center Drive, Ste 200 Rockville, MD 20850, US Phone: +1-888-267-4436 https://www.origene.com techsupport@origene.com EU: info-de@origene.com

CN: techsupport@origene.cn

OriGene Technologies, Inc.

1190007I07Rik (NM 001135567) Mouse Tagged ORF Clone

Product data:

Product Type: Expression Plasmids

Product Name: 1190007I07Rik (NM_001135567) Mouse Tagged ORF Clone

Tag: Myc-DDK

Symbol: 1190007I07Rik

Mammalian Cell Neomycin

Selection:

Vector:pCMV6-Entry (PS100001)E. coli Selection:Kanamycin (25 ug/mL)

ORF Nucleotide >MR213280 representing NM_001135567
Sequence: Red=Cloning site Blue=ORF Green=Tags(s)

TTTTGTAATACGACTCACTATAGGGCGGCCGGGAATTCGTCGACTGGATCCGGTACCGAGGAGATCTGCC

GCCGCGATCGCC

ATGCCCGGGGGCGTACCCTGGTCCGCCTACTTGAAAATGCTTTCCTCCAGCCTCCTGGCCATGTGCGCCGGGGCCCAGGTGGTGCATTGGTACTATCGGCCTGACCATACCTGACAATACCTGAAATTCCACCAAAGCCTGGAGA

ACTCAAAACGGAGCTTTTGGGACTGAAAGAGAGACGCCACGAACCTCATGTTTCACAGCAG

ACGCGTACGCGGCCGCTCGAGCAGAAACTCATCTCAGAAGAGGATCTGGCAGCAAATGATATCCTGGATT

ACAAGGATGACGACGATAAGGTTTAA

Protein Sequence: >MR213280 representing NM_001135567

Red=Cloning site Green=Tags(s)

 ${\tt MPGGVPWSAYLKMLSSSLLAMCAGAQVVHWYYRPDLTIPEIPPKPGELKTELLGLKERRHEPHVSQQ}$

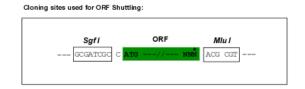
TRTRPLEQKLISEEDLAANDILDYKDDDDK**V**

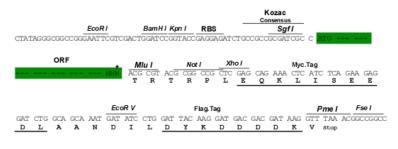
Restriction Sites: Sgfl-Mlul





Cloning Scheme:





^{*} The last codon before the Stop codon of the ORF

ACCN: NM_001135567

ORF Size: 201 bp

OTI Disclaimer: The molecular sequence of this clone aligns with the gene accession number as a point of

reference only. However, individual transcript sequences of the same gene can differ through naturally occurring variations (e.g. polymorphisms), each with its own valid existence. This clone is substantially in agreement with the reference, but a complete review of all prevailing

variants is recommended prior to use. More info

OTI Annotation: This clone was engineered to express the complete ORF with an expression tag. Expression

varies depending on the nature of the gene.

Components: The ORF clone is ion-exchange column purified and shipped in a 2D barcoded Matrix tube

containing 10ug of transfection-ready, dried plasmid DNA (reconstitute with 100 ul of water).

Reconstitution Method: 1. Centrifuge at 5,000xg for 5min.

2. Carefully open the tube and add 100ul of sterile water to dissolve the DNA.

3. Close the tube and incubate for 10 minutes at room temperature.

4. Briefly vortex the tube and then do a quick spin (less than 5000xg) to concentrate the liquid

at the bottom.

5. Store the suspended plasmid at -20°C. The DNA is stable for at least one year from date of

shipping when stored at -20°C.

RefSeq: <u>NM 001135567.1, NP 001129039.1</u>



 RefSeq Size:
 748 bp

 RefSeq ORF:
 204 bp

 Locus ID:
 544717

 UniProt ID:
 Q8BTC1

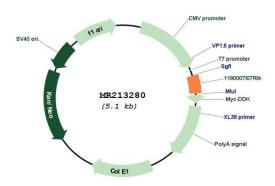
 Cytogenetics:
 10 C1

 MW:
 7.5 kDa

Gene Summary: Essential for mitochondrial respiratory chain complex III (CIII) assembly and stability.

[UniProtKB/Swiss-Prot Function]

Product images:



Circular map for MR213280