

Product datasheet for MR212673

Stum (NM 001081227) Mouse Tagged ORF Clone

Product data:

Product Type: Expression Plasmids

Product Name: Stum (NM_001081227) Mouse Tagged ORF Clone

Tag: Myc-DDK

Symbol: Stum

Synonyms: 6330403A02Rik; ENSMUSG00000056615; Gm10001; R75555

Mammalian Cell

Selection:

Neomycin

Vector:pCMV6-Entry (PS100001)E. coli Selection:Kanamycin (25 ug/mL)ORF Nucleotide>MR212673 ORF sequence

Sequence: Red=Cloning site Blue=ORF Green=Tags(s)

TTTTGTAATACGACTCACTATAGGGCGGCCGGGAATTCGTCGACTGGATCCGGTACCGAGGAGATCTGCC

GCCGCGATCGCC

CTG

ACGCGTACGCGGCCGCTCGAGCAGAAACTCATCTCAGAAGAGGATCTGGCAGCAAATGATATCCTGGATT

ACAAGGATGACGACGATAAG**GTTTAA**

Protein Sequence: >MR212673 protein sequence

Red=Cloning site Green=Tags(s)

MEPLHKDAETAAAAAAVAAADPRGASSSSGVVVQVREKKGPLRAAIPYMPFPVAVICLFLNTFVPGLGTF VSAFTVLCGARTDLPDRHVCCVFWLNIAAALIQVLTAIVMVGWIMSIFWGMDMVILAISQGYKDQGIPQQ

L

TRTRPLEQKLISEEDLAANDILDYKDDDDKV

Restriction Sites: Sgfl-Mlul



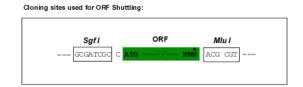
OriGene Technologies, Inc. 9620 Medical Center Drive, Ste 200

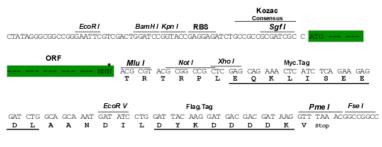
CN: techsupport@origene.cn

Rockville, MD 20850, US Phone: +1-888-267-4436 https://www.origene.com techsupport@origene.com EU: info-de@origene.com



Cloning Scheme:





^{*} The last codon before the Stop codon of the ORF

ACCN: NM_001081227

ORF Size: 426 bp

OTI Disclaimer: The molecular sequence of this clone aligns with the gene accession number as a point of

reference only. However, individual transcript sequences of the same gene can differ through naturally occurring variations (e.g. polymorphisms), each with its own valid existence. This clone is substantially in agreement with the reference, but a complete review of all prevailing

variants is recommended prior to use. More info

OTI Annotation: This clone was engineered to express the complete ORF with an expression tag. Expression

varies depending on the nature of the gene.

Components: The ORF clone is ion-exchange column purified and shipped in a 2D barcoded Matrix tube

containing 10ug of transfection-ready, dried plasmid DNA (reconstitute with 100 ul of water).

Reconstitution Method: 1. Centrifuge at 5,000xg for 5min.

2. Carefully open the tube and add 100ul of sterile water to dissolve the DNA.

3. Close the tube and incubate for 10 minutes at room temperature.

4. Briefly vortex the tube and then do a quick spin (less than 5000xg) to concentrate the liquid

at the bottom.

5. Store the suspended plasmid at -20°C. The DNA is stable for at least one year from date of

shipping when stored at -20°C.

RefSeq: <u>NM 001081227.2</u>, <u>NP 001074696.1</u>

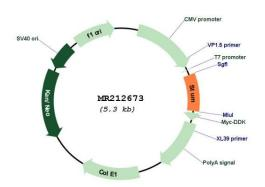
RefSeq Size: 6557 bp
RefSeq ORF: 426 bp
Locus ID: 381310
UniProt ID: Q0VBF8



Cytogenetics: 1 H4

MW: 15 kDa

Product images:



Circular map for MR212673