

Product datasheet for MR211149L4

Snd1 (NM_019776) Mouse Tagged Lenti ORF Clone

Product data:

Product Type: Expression Plasmids

Product Name: Snd1 (NM_019776) Mouse Tagged Lenti ORF Clone

Tag: mGFP Symbol: Snd1

Synonyms: AL033314; Tudor-SN

Mammalian Cell Puromycin

Selection:

Vector: pLenti-C-mGFP-P2A-Puro (PS100093)


E. coli Selection: Chloramphenicol (34 ug/mL)

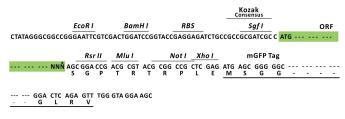
ORF Nucleotide The ORF insert of this clone is exactly the same as(MR211149).

Sequence:

Restriction Sites: Sgfl-Rsrll

Cloning Scheme:





^{*} The last codon before the Stop codon of the ORF

ACCN: NM_019776

ORF Size: 2733 bp



OriGene Technologies, Inc. 9620 Medical Center Drive, Ste 200

CN: techsupport@origene.cn

Rockville, MD 20850, US Phone: +1-888-267-4436 https://www.origene.com techsupport@origene.com EU: info-de@origene.com

Snd1 (NM_019776) Mouse Tagged Lenti ORF Clone - MR211149L4

OTI Disclaimer: The molecular sequence of this clone aligns with the gene accession number as a point of

reference only. However, individual transcript sequences of the same gene can differ through naturally occurring variations (e.g. polymorphisms), each with its own valid existence. This clone is substantially in agreement with the reference, but a complete review of all prevailing

variants is recommended prior to use. More info

OTI Annotation: This clone was engineered to express the complete ORF with an expression tag. Expression

varies depending on the nature of the gene.

Components: The ORF clone is ion-exchange column purified and shipped in a 2D barcoded Matrix tube

containing 10ug of transfection-ready, dried plasmid DNA (reconstitute with 100 ul of water).

Reconstitution Method: 1. Centrifuge at 5,000xg for 5min.

2. Carefully open the tube and add 100ul of sterile water to dissolve the DNA.

3. Close the tube and incubate for 10 minutes at room temperature.

4. Briefly vortex the tube and then do a quick spin (less than 5000xg) to concentrate the liquid

at the bottom.

5. Store the suspended plasmid at -20°C. The DNA is stable for at least one year from date of

shipping when stored at -20°C.

RefSeq: <u>NM 019776.2</u>, <u>NP 062750.2</u>

 RefSeq Size:
 3482 bp

 RefSeq ORF:
 2733 bp

 Locus ID:
 56463

 UniProt ID:
 Q78PY7

 Cytogenetics:
 6 A3.3

Gene Summary: Endonuclease that mediates miRNA decay of both protein-free and AGO2-loaded miRNAs (By

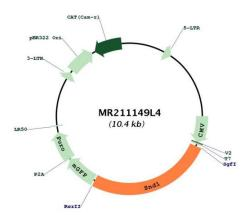
similarity). As part of its function in miRNA decay, regulates mRNAs involved in G1-to-S phase

transition (By similarity). Functions as a bridging factor between STAT6 and the basal transcription factor (By similarity). Plays a role in PIM1 regulation of MYB activity (By similarity). Functions as a transcriptional coactivator for STAT5 (PubMed:12819296).

[UniProtKB/Swiss-Prot Function]



Product images:



Circular map for MR211149L4