

### Product datasheet for MR210217L3

# Tagap (NM\_145968) Mouse Tagged Lenti ORF Clone

### **Product data:**

**Product Type: Expression Plasmids** 

**Product Name:** Tagap (NM\_145968) Mouse Tagged Lenti ORF Clone

Tag: Myc-DDK Symbol:

2610315E15Rik Synonyms:

**Mammalian Cell** Puromycin

Selection:

Vector: pLenti-C-Myc-DDK-P2A-Puro (PS100092)

E. coli Selection: Chloramphenicol (34 ug/mL)

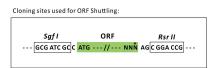
Tagap

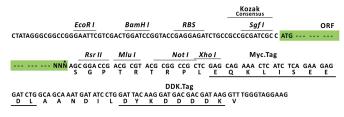
The ORF insert of this clone is exactly the same as(MR210217). **ORF Nucleotide** 

Sequence:

**Restriction Sites:** Sgfl-RsrII

**Cloning Scheme:** 





<sup>\*</sup> The last codon before the Stop codon of the ORF.

NM\_145968 ACCN:

**ORF Size:** 2142 bp



OriGene Technologies, Inc. 9620 Medical Center Drive, Ste 200

CN: techsupport@origene.cn

Rockville, MD 20850, US Phone: +1-888-267-4436 https://www.origene.com techsupport@origene.com EU: info-de@origene.com

#### Tagap (NM\_145968) Mouse Tagged Lenti ORF Clone - MR210217L3

**OTI Disclaimer:** The molecular sequence of this clone aligns with the gene accession number as a point of

reference only. However, individual transcript sequences of the same gene can differ through naturally occurring variations (e.g. polymorphisms), each with its own valid existence. This clone is substantially in agreement with the reference, but a complete review of all prevailing

variants is recommended prior to use. More info

**OTI Annotation:** This clone was engineered to express the complete ORF with an expression tag. Expression

varies depending on the nature of the gene.

**Components:** The ORF clone is ion-exchange column purified and shipped in a 2D barcoded Matrix tube

containing 10ug of transfection-ready, dried plasmid DNA (reconstitute with 100 ul of water).

**Reconstitution Method:** 1. Centrifuge at 5,000xg for 5min.

2. Carefully open the tube and add 100ul of sterile water to dissolve the DNA.

3. Close the tube and incubate for 10 minutes at room temperature.

4. Briefly vortex the tube and then do a quick spin (less than 5000xg) to concentrate the liquid

at the bottom.

5. Store the suspended plasmid at -20°C. The DNA is stable for at least one year from date of

shipping when stored at -20°C.

**RefSeq:** NM 145968.2, NP 666080.1

 RefSeq Size:
 3076 bp

 RefSeq ORF:
 2145 bp

 Locus ID:
 72536

 UniProt ID:
 B2RWW0

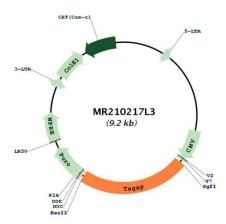
 Cytogenetics:
 17 A1

**Gene Summary:** May function as a GTPase-activating protein. May play a role in transmission ratio distortion

(TRD) in mouse, in which heterozygous males for t-locus transmit their t-carrying chromosome to 95% or more of their offspring.[UniProtKB/Swiss-Prot Function]



# **Product images:**



Circular map for MR210217L3