

Product datasheet for MR209752L4

Misp (NM_030218) Mouse Tagged Lenti ORF Clone

Product data:

Product Type: Expression Plasmids

Product Name: Misp (NM_030218) Mouse Tagged Lenti ORF Clone

Tag: mGFP Symbol: Misp

Synonyms: 9130017N09Rik

Mammalian Cell Puromycin

Selection:

Vector: pLenti-C-mGFP-P2A-Puro (PS100093)


E. coli Selection: Chloramphenicol (34 ug/mL)

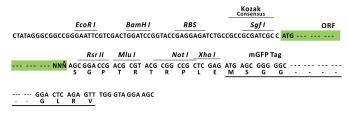
ORF Nucleotide The ORF insert of this clone is exactly the same as(MR209752).

Sequence:

Restriction Sites: Sgfl-Rsrll

Cloning Scheme:





 $[\]ensuremath{^*}$ The last codon before the Stop codon of the ORF.

ACCN: NM_030218

ORF Size: 1944 bp



OriGene Technologies, Inc. 9620 Medical Center Drive, Ste 200

CN: techsupport@origene.cn

Rockville, MD 20850, US Phone: +1-888-267-4436 https://www.origene.com techsupport@origene.com EU: info-de@origene.com

Misp (NM_030218) Mouse Tagged Lenti ORF Clone - MR209752L4

OTI Disclaimer: The molecular sequence of this clone aligns with the gene accession number as a point of

reference only. However, individual transcript sequences of the same gene can differ through naturally occurring variations (e.g. polymorphisms), each with its own valid existence. This clone is substantially in agreement with the reference, but a complete review of all prevailing

variants is recommended prior to use. More info

OTI Annotation: This clone was engineered to express the complete ORF with an expression tag. Expression

varies depending on the nature of the gene.

Components: The ORF clone is ion-exchange column purified and shipped in a 2D barcoded Matrix tube

containing 10ug of transfection-ready, dried plasmid DNA (reconstitute with 100 ul of water).

Reconstitution Method: 1. Centrifuge at 5,000xg for 5min.

2. Carefully open the tube and add 100ul of sterile water to dissolve the DNA.

3. Close the tube and incubate for 10 minutes at room temperature.

4. Briefly vortex the tube and then do a quick spin (less than 5000xg) to concentrate the liquid

at the bottom.

5. Store the suspended plasmid at -20°C. The DNA is stable for at least one year from date of

shipping when stored at -20°C.

RefSeq: <u>NM 030218.2</u>, <u>NP 084494.1</u>

 RefSeq Size:
 2427 bp

 RefSeq ORF:
 1947 bp

 Locus ID:
 78906

 UniProt ID:
 Q9D279

 Cytogenetics:
 10 C1

Gene Summary: Plays a role in mitotic spindle orientation and mitotic progression. Regulates the distribution

of dynactin at the cell cortex in a PLK1-dependent manner, thus stabilizing cortical and astral

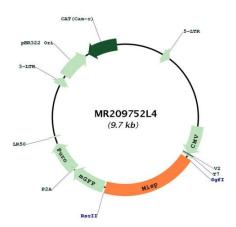
microtubule attachments required for proper mitotic spindle positioning. May link

microtubules to the actin cytoskeleton and focal adhesions. May be required for directed cell migration and centrosome orientation. May also be necessary for proper stacking of the

Golgi apparatus (By similarity).[UniProtKB/Swiss-Prot Function]



Product images:



Circular map for MR209752L4