

Product datasheet for MR209052L3

Gnl3l (BC057033) Mouse Tagged Lenti ORF Clone

Product data:

Product Type: Expression Plasmids

Product Name: Gnl3l (BC057033) Mouse Tagged Lenti ORF Clone

Tag: Myc-DDK

Symbol: Gnl3l

Synonyms: BC020354

Mammalian Cell Puromycin

Selection:

Vector: pLenti-C-Myc-DDK-P2A-Puro (PS100092)

E. coli Selection: Chloramphenicol (34 ug/mL)

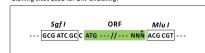
ORF Nucleotide The ORF insert of this clone is exactly the same as(MR209052).

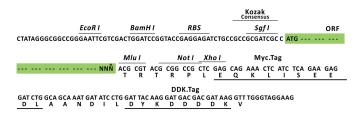
Sgfl-Mlul

Sequence:

Restriction Sites: Cloning Scheme:

Cloning sites used for ORF Shuttling:





 $[\]ensuremath{^*}$ The last codon before the Stop codon of the ORF.

ACCN: BC057033 **ORF Size:** 1731 bp



OriGene Technologies, Inc. 9620 Medical Center Drive, Ste 200

CN: techsupport@origene.cn

Rockville, MD 20850, US Phone: +1-888-267-4436 https://www.origene.com techsupport@origene.com EU: info-de@origene.com

Gnl3l (BC057033) Mouse Tagged Lenti ORF Clone - MR209052L3

OTI Disclaimer: The molecular sequence of this clone aligns with the gene accession number as a point of

reference only. However, individual transcript sequences of the same gene can differ through naturally occurring variations (e.g. polymorphisms), each with its own valid existence. This clone is substantially in agreement with the reference, but a complete review of all prevailing

variants is recommended prior to use. More info

OTI Annotation: This clone was engineered to express the complete ORF with an expression tag. Expression

varies depending on the nature of the gene.

Components: The ORF clone is ion-exchange column purified and shipped in a 2D barcoded Matrix tube

containing 10ug of transfection-ready, dried plasmid DNA (reconstitute with 100 ul of water).

Reconstitution Method: 1. Centrifuge at 5,000xg for 5min.

2. Carefully open the tube and add 100ul of sterile water to dissolve the DNA.

3. Close the tube and incubate for 10 minutes at room temperature.

4. Briefly vortex the tube and then do a quick spin (less than 5000xg) to concentrate the liquid

at the bottom.

5. Store the suspended plasmid at -20°C. The DNA is stable for at least one year from date of

shipping when stored at -20°C.

RefSeq: <u>BC057033</u>, <u>AAH57033</u>

RefSeq Size: 4842 bp
RefSeq ORF: 1733 bp
Locus ID: 237107
Cytogenetics: X F3

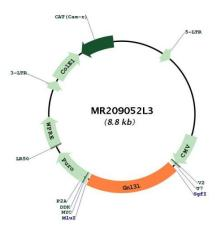
Gene Summary: Stabilizes TERF1 telomeric association by preventing TERF1 recruitment by PML. Stabilizes

TERF1 protein by preventing its ubiquitination and hence proteasomal degradation. Does so by interfering with TERF1-binding to FBXO4 E3 ubiquitin-protein ligase. Required for cell proliferation. By stabilizing TRF1 protein during mitosis, promotes metaphase-to-anaphase transition. Stabilizes MDM2 protein by preventing its ubiquitination, and hence proteasomal degradation. By acting on MDM2, may affect TP53 activity. Required for normal processing of

ribosomal pre-rRNA. Binds GTP (By similarity).[UniProtKB/Swiss-Prot Function]



Product images:



Circular map for MR209052L3