

Product datasheet for MR207918L4

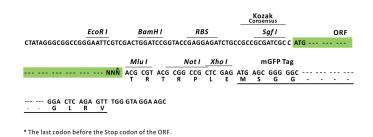
Fscn1 (NM_007984) Mouse Tagged Lenti ORF Clone

Product data:

OriGene Technologies, Inc.

9620 Medical Center Drive, Ste 200 Rockville, MD 20850, US Phone: +1-888-267-4436 https://www.origene.com techsupport@origene.com EU: info-de@origene.com CN: techsupport@origene.cn

Product Type:	Expression Plasmids
Product Name:	Fscn1 (NM_007984) Mouse Tagged Lenti ORF Clone
Tag:	mGFP
Symbol:	Fscn1
Synonyms:	Al663989; Fan1; fascin-1
Mammalian Cell Selection:	Puromycin
Vector:	pLenti-C-mGFP-P2A-Puro (PS100093)
E. coli Selection:	Chloramphenicol (34 ug/mL)
ORF Nucleotide Sequence:	The ORF insert of this clone is exactly the same as(MR207918).
Restriction Sites:	Sgfl-Mlul
Cloning Scheme:	
	Cloning sites used for ORF Shuttling:
	Sgf I ORF Mlu I GCG ATC GCC ATG // NNN ACG CGT



ACCN: ORF Size: NM_007984 1479 bp



View online »

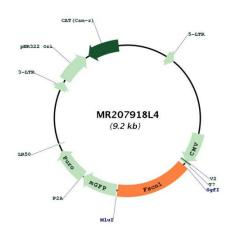
This product is to be used for laboratory only. Not for diagnostic or therapeutic use. ©2024 OriGene Technologies, Inc., 9620 Medical Center Drive, Ste 200, Rockville, MD 20850, US

Scn1 (NM_007984) Mouse Tagged Lenti ORF Clone – MR207918L4	
OTI Disclaimer:	The molecular sequence of this clone aligns with the gene accession number as a point of reference only. However, individual transcript sequences of the same gene can differ through naturally occurring variations (e.g. polymorphisms), each with its own valid existence. This clone is substantially in agreement with the reference, but a complete review of all prevailing variants is recommended prior to use. <u>More info</u>
OTI Annotation:	This clone was engineered to express the complete ORF with an expression tag. Expression varies depending on the nature of the gene.
Components:	The ORF clone is ion-exchange column purified and shipped in a 2D barcoded Matrix tube containing 10ug of transfection-ready, dried plasmid DNA (reconstitute with 100 ul of water).
Reconstitution Method:	 Centrifuge at 5,000xg for 5min. Carefully open the tube and add 100ul of sterile water to dissolve the DNA. Close the tube and incubate for 10 minutes at room temperature. Briefly vortex the tube and then do a quick spin (less than 5000xg) to concentrate the liquid at the bottom. Store the suspended plasmid at -20°C. The DNA is stable for at least one year from date of shipping when stored at -20°C.
Note:	Plasmids are not sterile. For experiments where strict sterility is required, filtration with 0.22um filter is required.
RefSeq:	<u>NM 007984.2</u> , <u>NP 032010.2</u>
RefSeq Size:	2667 bp
RefSeq ORF:	1482 bp
Locus ID:	14086
UniProt ID:	<u>Q61553</u>
Cytogenetics:	5 81.84 cM
Gene Summary:	Actin-binding protein that contains 2 major actin binding sites (By similarity). Organizes filamentous actin into parallel bundles (PubMed:7738015). Plays a role in the organization of actin filament bundles and the formation of microspikes, membrane ruffles, and stress fibers (By similarity). Important for the formation of a diverse set of cell protrusions, such as filopodia, and for cell motility and migration (PubMed:21685497). Mediates reorganization of the actin cytoskeleton and axon growth cone collapse in response to NGF (By similarity). [UniProtKB/Swiss-Prot Function]

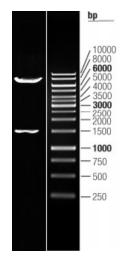
This product is to be used for laboratory only. Not for diagnostic or therapeutic use. ©2024 OriGene Technologies, Inc., 9620 Medical Center Drive, Ste 200, Rockville, MD 20850, US



Product images:



Circular map for MR207918L4



Double digestion of MR207918L4 using Sgfl and Mlul

This product is to be used for laboratory only. Not for diagnostic or therapeutic use. ©2024 OriGene Technologies, Inc., 9620 Medical Center Drive, Ste 200, Rockville, MD 20850, US