

Product datasheet for MR207799L4

OriGene Technologies, Inc.

9620 Medical Center Drive, Ste 200 Rockville, MD 20850, US Phone: +1-888-267-4436 https://www.origene.com techsupport@origene.com EU: info-de@origene.com CN: techsupport@origene.cn

Bcl11a (BC010585) Mouse Tagged Lenti ORF Clone

Product data:

Product Type: Expression Plasmids

Product Name: Bcl11a (BC010585) Mouse Tagged Lenti ORF Clone

Tag: mGFP Symbol: Bcl11a

Synonyms: 2810047E18Rik; BCL-11A; Ctip1; D930021L15Rik; Evi9; Evi9a; Evi9b; Evi9c; mKIAA1809

Mammalian Cell

Selection:

Puromycin

Vector: pLenti-C-mGFP-P2A-Puro (PS100093)

E. coli Selection: Chloramphenicol (34 ug/mL)

ORF Nucleotide

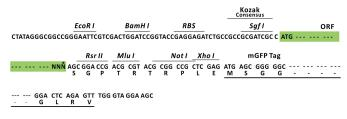
The ORF insert of this clone is exactly the same as(MR207799).

Sequence:

Restriction Sites: Sgfl-Rsrll

Cloning Scheme:





^{*} The last codon before the Stop codon of the ORF

ACCN: BC010585 **ORF Size:** 1461 bp





Bcl11a (BC010585) Mouse Tagged Lenti ORF Clone - MR207799L4

OTI Disclaimer: The molecular sequence of this clone aligns with the gene accession number as a point of

reference only. However, individual transcript sequences of the same gene can differ through naturally occurring variations (e.g. polymorphisms), each with its own valid existence. This clone is substantially in agreement with the reference, but a complete review of all prevailing

variants is recommended prior to use. More info

OTI Annotation: This clone was engineered to express the complete ORF with an expression tag. Expression

varies depending on the nature of the gene.

Components: The ORF clone is ion-exchange column purified and shipped in a 2D barcoded Matrix tube

containing 10ug of transfection-ready, dried plasmid DNA (reconstitute with 100 ul of water).

Reconstitution Method: 1. Centrifuge at 5,000xg for 5min.

2. Carefully open the tube and add 100ul of sterile water to dissolve the DNA.

3. Close the tube and incubate for 10 minutes at room temperature.

4. Briefly vortex the tube and then do a quick spin (less than 5000xg) to concentrate the liquid

at the bottom.

5. Store the suspended plasmid at -20°C. The DNA is stable for at least one year from date of

shipping when stored at -20°C.

RefSeq: <u>BC010585</u>, <u>AAH10585</u>

RefSeq Size: 2095 bp
RefSeq ORF: 1463 bp
Locus ID: 14025
Cytogenetics: 11 A3.2

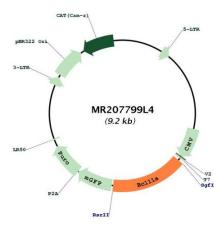
Gene Summary: Functions as a myeloid and B-cell proto-oncogene. May play important roles in

leukemogenesis and hematopoiesis. An essential factor in lymphopoiesis, is required for B-cell formation in fetal liver. May function as a modulator of the transcriptional repression

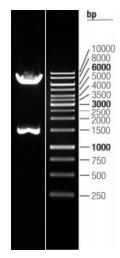
activity of ARP1.[UniProtKB/Swiss-Prot Function]



Product images:



Circular map for MR207799L4



Double digestion of MR207799L4 using Sgfl and Rsrll $\,$