

# **Product datasheet for MR207535L3**

## Yars2 (NM\_198246) Mouse Tagged Lenti ORF Clone

### **Product data:**

**Product Type:** Expression Plasmids

**Product Name:** Yars2 (NM\_198246) Mouse Tagged Lenti ORF Clone

Tag: Myc-DDK

Symbol: Yars2

Synonyms: 2210023C10Rik; tyrRS

Mammalian Cell Puromycin

Selection:

**Vector:** pLenti-C-Myc-DDK-P2A-Puro (PS100092)

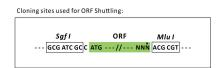
E. coli Selection: Chloramphenicol (34 ug/mL)

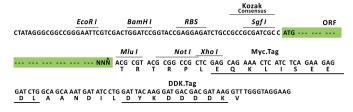
ORF Nucleotide The ORF insert of this clone is exactly the same as(MR207535).

Sequence:

**Restriction Sites:** Sgfl-Mlul

**Cloning Scheme:** 





<sup>\*</sup> The last codon before the Stop codon of the ORF.



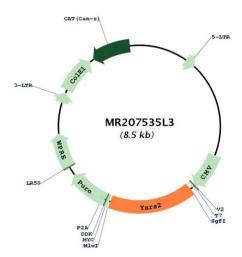
**OriGene Technologies, Inc.** 9620 Medical Center Drive, Ste 200

CN: techsupport@origene.cn

Rockville, MD 20850, US Phone: +1-888-267-4436 https://www.origene.com techsupport@origene.com EU: info-de@origene.com



#### Plasmid Map:



**ACCN:** NM\_198246

ORF Size: 1416 bp

OTI Disclaimer: The molecular sequence of this clone aligns with the gene accession number as a point of reference only. However, individual transcript sequences of the same gene can differ through

naturally occurring variations (e.g. polymorphisms), each with its own valid existence. This clone is substantially in agreement with the reference, but a complete review of all prevailing

variants is recommended prior to use. More info

**OTI Annotation:** This clone was engineered to express the complete ORF with an expression tag. Expression

varies depending on the nature of the gene.

**Components:** The ORF clone is ion-exchange column purified and shipped in a 2D barcoded Matrix tube

containing 10ug of transfection-ready, dried plasmid DNA (reconstitute with 100 ul of water).

**Reconstitution Method:** 1. Centrifuge at 5,000xg for 5min.

2. Carefully open the tube and add 100ul of sterile water to dissolve the DNA.

3. Close the tube and incubate for 10 minutes at room temperature.

4. Briefly vortex the tube and then do a quick spin (less than 5000xg) to concentrate the liquid

at the bottom.

5. Store the suspended plasmid at -20°C. The DNA is stable for at least one year from date of

shipping when stored at -20°C.

RefSeq: <u>NM 198246.2, NP 937889.1</u>

RefSeq Size: 1587 bp RefSeq ORF: 1419 bp



### Yars2 (NM\_198246) Mouse Tagged Lenti ORF Clone - MR207535L3

 Locus ID:
 70120

 UniProt ID:
 Q8BYL4

 Cytogenetics:
 16 A2

**Gene Summary:** Catalyzes the attachment of tyrosine to tRNA(Tyr) in a two-step reaction: tyrosine is first

activated by ATP to form Tyr-AMP and then transferred to the acceptor end of tRNA(Tyr).

[UniProtKB/Swiss-Prot Function]