

Product datasheet for MR207060L3

Ehd2 (BC027084) Mouse Tagged Lenti ORF Clone

Product data:

Product Type: Expression Plasmids

Product Name: Ehd2 (BC027084) Mouse Tagged Lenti ORF Clone

Tag: Myc-DDK

Symbol: Ehd2

Synonyms: MGC25606, MGC38650

Mammalian Cell Puromycin

Selection:

Vector: pLenti-C-Myc-DDK-P2A-Puro (PS100092)

Sgfl-RsrII


E. coli Selection: Chloramphenicol (34 ug/mL)

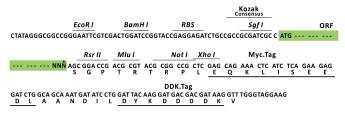
ORF Nucleotide The ORF insert of this clone is exactly the same as(MR207060).

Sequence:

uence:

Restriction Sites: Cloning Scheme:





 $[\]ensuremath{^*}$ The last codon before the Stop codon of the ORF.

ACCN: BC027084 **ORF Size:** 1329 bp



OriGene Technologies, Inc. 9620 Medical Center Drive, Ste 200

CN: techsupport@origene.cn

Rockville, MD 20850, US Phone: +1-888-267-4436 https://www.origene.com techsupport@origene.com EU: info-de@origene.com



Ehd2 (BC027084) Mouse Tagged Lenti ORF Clone - MR207060L3

OTI Disclaimer: The molecular sequence of this clone aligns with the gene accession number as a point of

reference only. However, individual transcript sequences of the same gene can differ through naturally occurring variations (e.g. polymorphisms), each with its own valid existence. This clone is substantially in agreement with the reference, but a complete review of all prevailing

variants is recommended prior to use. More info

OTI Annotation: This clone was engineered to express the complete ORF with an expression tag. Expression

varies depending on the nature of the gene.

Components: The ORF clone is ion-exchange column purified and shipped in a 2D barcoded Matrix tube

containing 10ug of transfection-ready, dried plasmid DNA (reconstitute with 100 ul of water).

Reconstitution Method: 1. Centrifuge at 5,000xg for 5min.

259300

2. Carefully open the tube and add 100ul of sterile water to dissolve the DNA.

3. Close the tube and incubate for 10 minutes at room temperature.

4. Briefly vortex the tube and then do a quick spin (less than 5000xg) to concentrate the liquid

at the bottom.

5. Store the suspended plasmid at -20°C. The DNA is stable for at least one year from date of

shipping when stored at -20°C.

RefSeq: <u>BC027084.1</u>

RefSeq Size: 2717 bp

RefSeq ORF: 1331 bp

Locus ID:

Cytogenetics: 7 8.65 cM

Gene Summary: ATP- and membrane-binding protein that controls membrane reorganization/tubulation

upon ATP hydrolysis (PubMed:24508342). Plays a role in membrane trafficking between the

plasma membrane and endosomes. Important for the internalization of GLUT4

(PubMed:14676205). Required for fusion of myoblasts to skeletal muscle myotubes. Required

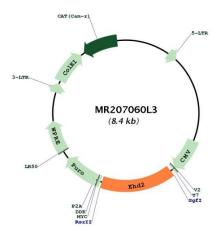
for normal translocation of FER1L5 to the plasma membrane (PubMed:18502764,

PubMed:21177873). Regulates the equilibrium between cell surface-associated and cell surface-dissociated caveolae by constraining caveolae at the cell membrane (By similarity).

[UniProtKB/Swiss-Prot Function]



Product images:



Circular map for MR207060L3