

Product datasheet for MR206935L4

Phone: +1-888-267-4436 https://www.origene.com techsupport@origene.com EU: info-de@origene.com CN: techsupport@origene.cn

OriGene Technologies, Inc. 9620 Medical Center Drive, Ste 200

Rockville, MD 20850, US

Ap2m1 (NM_009679) Mouse Tagged Lenti ORF Clone

Product data:

Product Type: Expression Plasmids

Product Name: Ap2m1 (NM_009679) Mouse Tagged Lenti ORF Clone

mGFP Tag: Symbol: Ap2m1

Mammalian Cell Puromycin

Selection:

Vector: pLenti-C-mGFP-P2A-Puro (PS100093)

Sgfl-Mlul

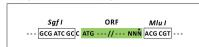
E. coli Selection: Chloramphenicol (34 ug/mL)

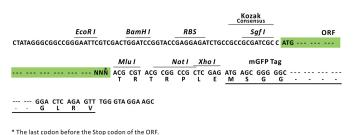
ORF Nucleotide The ORF insert of this clone is exactly the same as(MR206935).

Sequence:

Restriction Sites: Cloning Scheme:

Cloning sites used for ORF Shuttling:





ACCN: NM_009679

ORF Size: 1305 bp

Ap2m1 (NM_009679) Mouse Tagged Lenti ORF Clone - MR206935L4

OTI Disclaimer: The molecular sequence of this clone aligns with the gene accession number as a point of

reference only. However, individual transcript sequences of the same gene can differ through naturally occurring variations (e.g. polymorphisms), each with its own valid existence. This clone is substantially in agreement with the reference, but a complete review of all prevailing

variants is recommended prior to use. More info

OTI Annotation: This clone was engineered to express the complete ORF with an expression tag. Expression

varies depending on the nature of the gene.

Components: The ORF clone is ion-exchange column purified and shipped in a 2D barcoded Matrix tube

containing 10ug of transfection-ready, dried plasmid DNA (reconstitute with 100 ul of water).

Reconstitution Method: 1. Centrifuge at 5,000xg for 5min.

2. Carefully open the tube and add 100ul of sterile water to dissolve the DNA.

3. Close the tube and incubate for 10 minutes at room temperature.

4. Briefly vortex the tube and then do a quick spin (less than 5000xg) to concentrate the liquid

at the bottom.

5. Store the suspended plasmid at -20°C. The DNA is stable for at least one year from date of

shipping when stored at -20°C.

RefSeq: NM 009679.2, NP 033809.1

16 A3

 RefSeq Size:
 2057 bp

 RefSeq ORF:
 1308 bp

 Locus ID:
 11773

 UniProt ID:
 P84091

Cytogenetics:

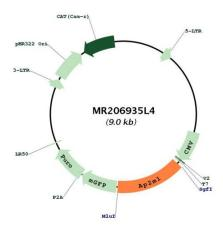
Gene Summary: This gene encodes the mu subunit of the clathrin adaptor protein complex AP-2. It mediates

sorting of cargo proteins harboring Y-X-X-Phi motifs into clathrin-coated vesicles. Alternate splicing of this gene results in multiple transcript variants. Pseudogenes of this gene are

found on chromosomes 2, 8 and 19. [provided by RefSeq, Dec 2014]



Product images:



Circular map for MR206935L4