

## **Product datasheet for MR206762L3**

## **OriGene Technologies, Inc.** 9620 Medical Center Drive, Ste 200 Rockville, MD 20850, US

Rockville, MD 20850, US Phone: +1-888-267-4436 https://www.origene.com techsupport@origene.com EU: info-de@origene.com CN: techsupport@origene.cn

# Pacsin3 (NM\_028733) Mouse Tagged Lenti ORF Clone

### **Product data:**

**Product Type:** Expression Plasmids

**Product Name:** Pacsin3 (NM\_028733) Mouse Tagged Lenti ORF Clone

Tag: Myc-DDK
Symbol: Pacsin3

**Synonyms:** 4921507A02Rik; 6330413E15Rik; AW413130

Mammalian Cell Puromycin

Selection:

**Vector:** pLenti-C-Myc-DDK-P2A-Puro (PS100092)

Sgfl-Mlul

E. coli Selection: Chloramphenicol (34 ug/mL)

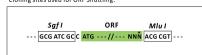
ORF Nucleotide The ORF insert of this clone is exactly the same as(MR206762).

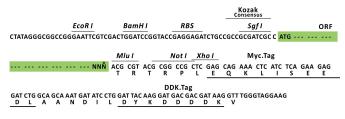
Sequence:

Cloning Scheme:

**Restriction Sites:** 

Cloning sites used for ORF Shuttling:





<sup>\*</sup> The last codon before the Stop codon of the ORF.

**ACCN:** NM\_028733

ORF Size: 1275 bp





#### Pacsin3 (NM\_028733) Mouse Tagged Lenti ORF Clone - MR206762L3

**OTI Disclaimer:** The molecular sequence of this clone aligns with the gene accession number as a point of

reference only. However, individual transcript sequences of the same gene can differ through naturally occurring variations (e.g. polymorphisms), each with its own valid existence. This clone is substantially in agreement with the reference, but a complete review of all prevailing

variants is recommended prior to use. More info

**OTI Annotation:** This clone was engineered to express the complete ORF with an expression tag. Expression

varies depending on the nature of the gene.

**Components:** The ORF clone is ion-exchange column purified and shipped in a 2D barcoded Matrix tube

containing 10ug of transfection-ready, dried plasmid DNA (reconstitute with 100 ul of water).

**Reconstitution Method:** 1. Centrifuge at 5,000xg for 5min.

2. Carefully open the tube and add 100ul of sterile water to dissolve the DNA.

3. Close the tube and incubate for 10 minutes at room temperature.

4. Briefly vortex the tube and then do a quick spin (less than 5000xg) to concentrate the liquid

at the bottom.

5. Store the suspended plasmid at -20°C. The DNA is stable for at least one year from date of

shipping when stored at -20°C.

**RefSeq:** <u>NM 028733.3</u>

 RefSeq Size:
 1994 bp

 RefSeq ORF:
 1275 bp

 Locus ID:
 80708

 UniProt ID:
 Q99|B8

Cytogenetics: 2 E1

**Gene Summary:** Plays a role in endocytosis and regulates internalization of plasma membrane proteins.

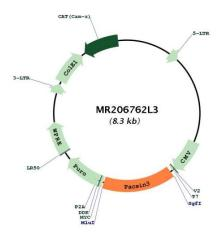
Overexpression impairs internalization of SLC2A1/GLUT1 and TRPV4 and increases the levels

of SLC2A1/GLUT1 and TRPV4 at the cell membrane. Inhibits the TRPV4 calcium channel

activity.[UniProtKB/Swiss-Prot Function]



# **Product images:**



Circular map for MR206762L3