

Product datasheet for MR205028L3

9620 Medical Center Drive, Ste 200 Rockville, MD 20850, US Phone: +1-888-267-4436 https://www.origene.com techsupport@origene.com

OriGene Technologies, Inc.

EU: info-de@origene.com CN: techsupport@origene.cn

Angptl7 (NM_001039554) Mouse Tagged Lenti ORF Clone

Product data:

Product Type: Expression Plasmids

Product Name: Angptl7 (NM_001039554) Mouse Tagged Lenti ORF Clone

Tag:Myc-DDKSymbol:Angptl7

Mammalian Cell Puromycin

Selection:

Vector:

pLenti-C-Myc-DDK-P2A-Puro (PS100092)

E. coli Selection: Chloramphenicol (34 ug/mL)

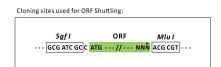
ORF Nucleotide

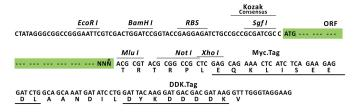
The ORF insert of this clone is exactly the same as(MR205028).

Sequence:

Restriction Sites: Sgfl-Mlul

Cloning Scheme:



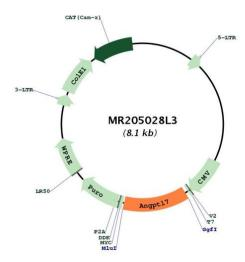


^{*} The last codon before the Stop codon of the ORF.





Plasmid Map:



ACCN: NM_001039554

ORF Size: 1011 bp

OTI Disclaimer: The molecular sequence of this clone aligns with the gene accession number as a point of

reference only. However, individual transcript sequences of the same gene can differ through naturally occurring variations (e.g. polymorphisms), each with its own valid existence. This clone is substantially in agreement with the reference, but a complete review of all prevailing

variants is recommended prior to use. More info

OTI Annotation: This clone was engineered to express the complete ORF with an expression tag. Expression

varies depending on the nature of the gene.

Components: The ORF clone is ion-exchange column purified and shipped in a 2D barcoded Matrix tube

containing 10ug of transfection-ready, dried plasmid DNA (reconstitute with 100 ul of water).

Reconstitution Method: 1. Centrifuge at 5,000xg for 5min.

2. Carefully open the tube and add 100ul of sterile water to dissolve the DNA.

3. Close the tube and incubate for 10 minutes at room temperature.

4. Briefly vortex the tube and then do a quick spin (less than 5000xg) to concentrate the liquid

at the bottom.

5. Store the suspended plasmid at -20°C. The DNA is stable for at least one year from date of

shipping when stored at -20°C.

RefSeq: <u>NM 001039554.1</u>

RefSeq Size: 2063 bp



Angptl7 (NM_001039554) Mouse Tagged Lenti ORF Clone - MR205028L3

 RefSeq ORF:
 1014 bp

 Locus ID:
 654812

 UniProt ID:
 Q8R1Q3

 Cytogenetics:
 4 E2

Gene Summary: Has a role in the formation and organization of the extracellular matrix. In the eye, it

functions as a mediator of dexamethasone-induced matrix deposition in the trabecular meshwork, the tissue responsible for the outflow of the ocular aqueous humor and for the maintenance of intraocular pressure (By similarity). Is a negative regulator of angiogenesis in the cornea, and plays a major role in maintaining corneal avascularity and transparency

(PubMed:25622036).[UniProtKB/Swiss-Prot Function]