

Product datasheet for MR205016L4

Il1rl1 (NM_010743) Mouse Tagged Lenti ORF Clone

Product data:

Product Type: Expression Plasmids

Product Name: Il1rl1 (NM_010743) Mouse Tagged Lenti ORF Clone

Tag: mGFP Symbol: Il1rl1

Synonyms: DER4; Fit-1; Ly84; St2; St2-rs1; ST2L; T1; T1/ST2

Mammalian Cell Puromycin

Selection:

Vector: pLenti-C-mGFP-P2A-Puro (PS100093)

E. coli Selection: Chloramphenicol (34 ug/mL)

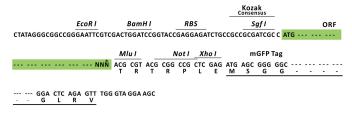
ORF Nucleotide The ORF insert of this clone is exactly the same as(MR205016).

Sequence:

Restriction Sites: Sgfl-Mlul

Cloning Scheme:





^{*} The last codon before the Stop codon of the ORF

ACCN: NM_010743

ORF Size: 1014 bp



OriGene Technologies, Inc. 9620 Medical Center Drive, Ste 200

CN: techsupport@origene.cn

Rockville, MD 20850, US Phone: +1-888-267-4436 https://www.origene.com techsupport@origene.com EU: info-de@origene.com

Il1rl1 (NM_010743) Mouse Tagged Lenti ORF Clone - MR205016L4

OTI Disclaimer: The molecular sequence of this clone aligns with the gene accession number as a point of

reference only. However, individual transcript sequences of the same gene can differ through naturally occurring variations (e.g. polymorphisms), each with its own valid existence. This clone is substantially in agreement with the reference, but a complete review of all prevailing

variants is recommended prior to use. More info

OTI Annotation: This clone was engineered to express the complete ORF with an expression tag. Expression

varies depending on the nature of the gene.

Components: The ORF clone is ion-exchange column purified and shipped in a 2D barcoded Matrix tube

containing 10ug of transfection-ready, dried plasmid DNA (reconstitute with 100 ul of water).

Reconstitution Method: 1. Centrifuge at 5,000xg for 5min.

2. Carefully open the tube and add 100ul of sterile water to dissolve the DNA.

3. Close the tube and incubate for 10 minutes at room temperature.

4. Briefly vortex the tube and then do a quick spin (less than 5000xg) to concentrate the liquid

at the bottom.

5. Store the suspended plasmid at -20°C. The DNA is stable for at least one year from date of

shipping when stored at -20°C.

RefSeq: <u>NM 010743.1</u>

 RefSeq Size:
 3071 bp

 RefSeq ORF:
 1014 bp

 Locus ID:
 17082

 UniProt ID:
 P14719

Cytogenetics: 1 19.19 cM

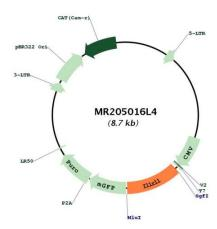
Gene Summary: Receptor for interleukin-33 (IL-33); signaling requires association of the coreceptor IL1RAP

(PubMed:18450470, PubMed:17675517). Its stimulation recruits MYD88, IRAK1, IRAK4, and TRAF6, followed by phosphorylation of MAPK3/ERK1 and/or MAPK1/ERK2, MAPK14, and MAPK8 (By similarity). Possibly involved in helper T-cell function.[UniProtKB/Swiss-Prot

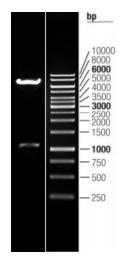
Function]



Product images:



Circular map for MR205016L4



Double digestion of MR205016L4 using Sgfl and Mlul $\,$