

Product datasheet for MR204625L1

9620 Medical Center Drive, Ste 200 Rockville, MD 20850, US Phone: +1-888-267-4436 https://www.origene.com techsupport@origene.com EU: info-de@origene.com

CN: techsupport@origene.cn

OriGene Technologies, Inc.

Zfp488 (NM_001013777) Mouse Tagged Lenti ORF Clone

Product data:

Product Type: Expression Plasmids

Product Name: Zfp488 (NM_001013777) Mouse Tagged Lenti ORF Clone

Tag: Myc-DDK Symbol: Zfp488

Synonyms: Gm1206; Znf488

Mammalian Cell None

Selection:

Vector:pLenti-C-Myc-DDK (PS100064)E. coli Selection:Chloramphenicol (34 ug/mL)

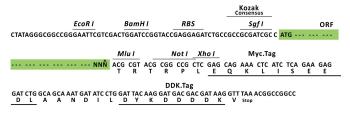
ORF Nucleotide The ORF insert of this clone is exactly the same as(MR204625).

Sequence:

Restriction Sites: Sgfl-Mlul

Cloning Scheme:





^{*} The last codon before the Stop codon of the ORF.

ACCN: NM_001013777

ORF Size: 1011 bp





Zfp488 (NM_001013777) Mouse Tagged Lenti ORF Clone - MR204625L1

OTI Disclaimer: The molecular sequence of this clone aligns with the gene accession number as a point of

reference only. However, individual transcript sequences of the same gene can differ through naturally occurring variations (e.g. polymorphisms), each with its own valid existence. This clone is substantially in agreement with the reference, but a complete review of all prevailing

variants is recommended prior to use. More info

OTI Annotation: This clone was engineered to express the complete ORF with an expression tag. Expression

varies depending on the nature of the gene.

Components: The ORF clone is ion-exchange column purified and shipped in a 2D barcoded Matrix tube

containing 10ug of transfection-ready, dried plasmid DNA (reconstitute with 100 ul of water).

Reconstitution Method: 1. Centrifuge at 5,000xg for 5min.

2. Carefully open the tube and add 100ul of sterile water to dissolve the DNA.

3. Close the tube and incubate for 10 minutes at room temperature.

4. Briefly vortex the tube and then do a quick spin (less than 5000xg) to concentrate the liquid

at the bottom.

5. Store the suspended plasmid at -20°C. The DNA is stable for at least one year from date of

shipping when stored at -20°C.

RefSeq: <u>NM 001013777.2</u>, <u>NP 001013799.2</u>

 RefSeq Size:
 4318 bp

 RefSeq ORF:
 1014 bp

 Locus ID:
 382867

 UniProt ID:
 Q5HZG9

 Cytogenetics:
 14 B

Gene Summary: Transcriptional repressor (PubMed:16908628). Plays a role in oligodendrocyte differentiation,

together with OLIG2 (PubMed:16908628, PubMed:22355521). Mediates Notch signaling-activated formation of oligodendrocyte precursors (PubMed:16908628). Promotes

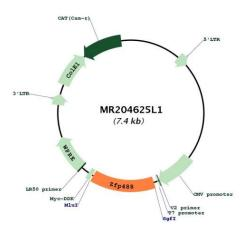
differentiation of adult neural stem progenitor cells (NSPCs) into mature oligodendrocytes

and contributes to remyelination following nerve injury (PubMed:22355521).

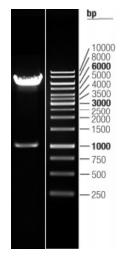
[UniProtKB/Swiss-Prot Function]



Product images:



Circular map for MR204625L1



Double digestion of MR204625L1 using Sgfl and Mlul $\,$