

Product datasheet for MR203719L3

OriGene Technologies, Inc.

9620 Medical Center Drive, Ste 200 Rockville, MD 20850, US Phone: +1-888-267-4436 https://www.origene.com techsupport@origene.com EU: info-de@origene.com CN: techsupport@origene.cn

Mad2l1bp (NM_025649) Mouse Tagged Lenti ORF Clone

Product data:

Product Type: Expression Plasmids

Product Name: Mad2l1bp (NM 025649) Mouse Tagged Lenti ORF Clone

Tag: Myc-DDK
Symbol: Mad2l1bp

Synonyms: 0610009D16Rik; 2510031P20Rik; AU018945; AW550977; C76045; CMT2A; CMT2B; Mad2lbp;

mKIAA0110

Mammalian Cell

Selection:

Puromycin

Vector: pLenti-C-Myc-DDK-P2A-Puro (PS100092)

E. coli Selection: Chloramphenicol (34 ug/mL)

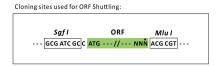
ORF Nucleotide

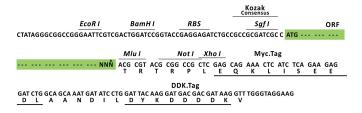
The ORF insert of this clone is exactly the same as(MR203719).

Sequence:

Restriction Sites: Sgfl-Mlul

Cloning Scheme:





^{*} The last codon before the Stop codon of the ORF.

ACCN: NM 025649

ORF Size: 831 bp





Mad2l1bp (NM_025649) Mouse Tagged Lenti ORF Clone - MR203719L3

OTI Disclaimer: The molecular sequence of this clone aligns with the gene accession number as a point of

reference only. However, individual transcript sequences of the same gene can differ through naturally occurring variations (e.g. polymorphisms), each with its own valid existence. This clone is substantially in agreement with the reference, but a complete review of all prevailing

variants is recommended prior to use. More info

OTI Annotation: This clone was engineered to express the complete ORF with an expression tag. Expression

varies depending on the nature of the gene.

Components: The ORF clone is ion-exchange column purified and shipped in a 2D barcoded Matrix tube

containing 10ug of transfection-ready, dried plasmid DNA (reconstitute with 100 ul of water).

Reconstitution Method: 1. Centrifuge at 5,000xg for 5min.

2. Carefully open the tube and add 100ul of sterile water to dissolve the DNA.

3. Close the tube and incubate for 10 minutes at room temperature.

4. Briefly vortex the tube and then do a quick spin (less than 5000xg) to concentrate the liquid

at the bottom.

5. Store the suspended plasmid at -20°C. The DNA is stable for at least one year from date of

shipping when stored at -20°C.

RefSeq: <u>NM 025649.1</u>, <u>NP 079925.1</u>

RefSeq Size: 1288 bp
RefSeq ORF: 831 bp
Locus ID: 66591

UniProt ID: Q9DCX1

Cytogenetics: 17 C

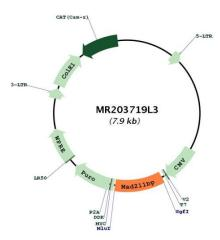
Gene Summary: May function to silence the spindle checkpoint and allow mitosis to proceed through

anaphase by binding MAD2L1 after it has become dissociated from the MAD2L1-CDC20

complex.[UniProtKB/Swiss-Prot Function]



Product images:



Circular map for MR203719L3