

Product datasheet for MR203233L3

Pgam2 (NM_018870) Mouse Tagged Lenti ORF Clone

Product data:

Product Type: Expression Plasmids

Product Name: Pgam2 (NM_018870) Mouse Tagged Lenti ORF Clone

Tag:Myc-DDKSymbol:Pgam2

Mammalian Cell Puromycin

Selection:

Vector: pLenti-C-Myc-DDK-P2A-Puro (PS100092)

E. coli Selection: Chloramphenicol (34 ug/mL)

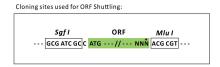
ORF Nucleotide Th

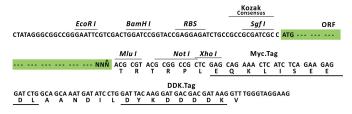
de The ORF insert of this clone is exactly the same as(MR203233).

Sequence:

Restriction Sites: Sgfl-Mlul

Cloning Scheme:





^{*} The last codon before the Stop codon of the ORF.

ACCN: NM_018870

ORF Size: 762 bp

OriGene Technologies, Inc. 9620 Medical Center Drive, Ste 200

CN: techsupport@origene.cn

Rockville, MD 20850, US Phone: +1-888-267-4436 https://www.origene.com techsupport@origene.com EU: info-de@origene.com



Pgam2 (NM_018870) Mouse Tagged Lenti ORF Clone - MR203233L3

OTI Disclaimer: The molecular sequence of this clone aligns with the gene accession number as a point of

reference only. However, individual transcript sequences of the same gene can differ through naturally occurring variations (e.g. polymorphisms), each with its own valid existence. This clone is substantially in agreement with the reference, but a complete review of all prevailing

variants is recommended prior to use. More info

OTI Annotation: This clone was engineered to express the complete ORF with an expression tag. Expression

varies depending on the nature of the gene.

Components: The ORF clone is ion-exchange column purified and shipped in a 2D barcoded Matrix tube

containing 10ug of transfection-ready, dried plasmid DNA (reconstitute with 100 ul of water).

Reconstitution Method: 1. Centrifuge at 5,000xg for 5min.

2. Carefully open the tube and add 100ul of sterile water to dissolve the DNA.

3. Close the tube and incubate for 10 minutes at room temperature.

4. Briefly vortex the tube and then do a quick spin (less than 5000xg) to concentrate the liquid

at the bottom.

5. Store the suspended plasmid at -20°C. The DNA is stable for at least one year from date of

shipping when stored at -20°C.

RefSeq: <u>NM 018870.2</u>

 RefSeq Size:
 906 bp

 RefSeq ORF:
 762 bp

 Locus ID:
 56012

 UniProt ID:
 070250

Cytogenetics: 11 A1

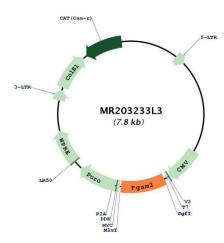
Gene Summary: Interconversion of 3- and 2-phosphoglycerate with 2,3-bisphosphoglycerate as the primer of

the reaction. Can also catalyze the reaction of EC 5.4.2.4 (synthase), but with a reduced

activity.[UniProtKB/Swiss-Prot Function]



Product images:



Circular map for MR203233L3