

Product datasheet for MR203072

Exosc4 (NM_175399) Mouse Tagged ORF Clone

Product data:

Product Type: Expression Plasmids

Product Name: Exosc4 (NM_175399) Mouse Tagged ORF Clone

Tag: Myc-DDK
Symbol: Exosc4

Synonyms: 1110039I09Rik; 1500001N04Rik; Rrp41

Mammalian Cell Neomycin

Selection:

Vector:pCMV6-Entry (PS100001)E. coli Selection:Kanamycin (25 ug/mL)ORF Nucleotide>MR203072 ORF sequence

Sequence: Red=Cloning site Blue=ORF Green=Tags(s)

TTTTGTAATACGACTCACTATAGGGCGGCCGGGAATTCGTCGACTGGATCCGGTACCGAGGAGATCTGCC

GCCGCGATCGCC

ATGGCCGGGCTGGAGCTCCTGTCCGATCAGGGTTACCGGATAGACGGTCGCCGCGCGGGGGGAGCTGCGCA
AGATCCAGGCGCGGATGGCGTGTTTGCGCAGGCCGATGGCTCGCCTTACATCGAGCAGGGAAACACCAA
GGCACTGGCGGTGTCTACGGGCCTCACGAGATCCGGGGCTCCCGGTCTCGAGCCCTGCCCGACCGGGCT
CTAGTGAACTGTCAGTACAGTTCAGCCACCTTCAGCACAGGTGAGCCGAAGCCATCCTCACACAGCTGCACCC
GGAAGTCTTGTGAGATGGGGCTGCAGCTACGACAGACCTTCGAGGCAGCCATCCTCACACAGCTGCACCC
CCGCTCTCAGATCGACATCTACGTGCAGGTGCTGCAAGCAGATTGTGGAAT
GCAGCCACGCTAGCAGTGATGGATGCTGGGATACCTATGCGGGACTTTGTATGCGCATGTTCAGCTGGCT
TTGTGGATGGCACAGCACTAGCGGACCTCAGCCACGTGGAGGAAGCAGCTGGAGGGCCCCAGCTCGCCCT
GGCCCTGCTGCCCGCCTCCGGCCAGATCGCACTGCTTGAGATGGACTCGAGGGTGCACGAAGACCACTTG
GAGCAGGTGCTAGAGGCTGCTGCCCAGGCGGCCCCGAGCTTGCACCACCTTGCTCGACCACCTTGCACACCTTGCACACCTTGCTCCGAC
AGCACGTGCAGGAGGCCTCTGTCTCACTGGGGGAC

ACGCGTACGCGGCCGCTCGAGCAGAAACTCATCTCAGAAGAGGATCTGGCAGCAAATGATATCCTGGATTACAAGGATGACGACGATAAGGTTTAA



OriGene Technologies, Inc. 9620 Medical Center Drive, Ste 200

CN: techsupport@origene.cn

Rockville, MD 20850, US Phone: +1-888-267-4436 https://www.origene.com techsupport@origene.com EU: info-de@origene.com



Protein Sequence: >MR203072 protein sequence

Red=Cloning site Green=Tags(s)

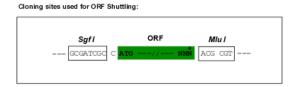
MAGLELLSDQGYRIDGRRAGELRKIQARMGVFAQADGSAYIEQGNTKALAVVYGPHEIRGSRSRALPDRA LVNCQYSSATFSTGERKRRPHGDRKSCEMGLQLRQTFEAAILTQLHPRSQIDIYVQVLQADGGTYAACVN AATLAVMDAGIPMRDFVCACSAGFVDGTALADLSHVEEAAGGPQLALALLPASGQIALLEMDSRLHEDHL EQVLEAAAQAARGVHTLLDLVVRQHVQEASVSLGD

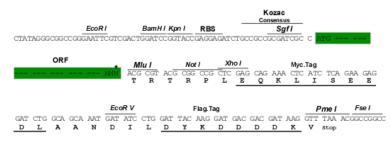
TRTRPLEQKLISEEDLAANDILDYKDDDDKV

Restriction Sites:

Sgfl-Mlul

Cloning Scheme:





^{*} The last codon before the Stop codon of the ORF

ACCN: NM_175399

ORF Size: 735 bp

OTI Disclaimer: The molecular sequence of this clone aligns with the gene accession number as a point of

reference only. However, individual transcript sequences of the same gene can differ through naturally occurring variations (e.g. polymorphisms), each with its own valid existence. This clone is substantially in agreement with the reference, but a complete review of all prevailing

variants is recommended prior to use. More info

OTI Annotation: This clone was engineered to express the complete ORF with an expression tag. Expression

varies depending on the nature of the gene.

Components: The ORF clone is ion-exchange column purified and shipped in a 2D barcoded Matrix tube

containing 10ug of transfection-ready, dried plasmid DNA (reconstitute with 100 ul of water).



Reconstitution Method:

- 1. Centrifuge at 5,000xg for 5min.
- 2. Carefully open the tube and add 100ul of sterile water to dissolve the DNA.
- 3. Close the tube and incubate for 10 minutes at room temperature.
- 4. Briefly vortex the tube and then do a quick spin (less than 5000xg) to concentrate the liquid at the bottom.

5. Store the suspended plasmid at -20°C. The DNA is stable for at least one year from date of shipping when stored at -20°C.

Note: Plasmids are not sterile. For experiments where strict sterility is required, filtration with

0.22um filter is required.

RefSeq: NM 175399.1, NM 175399.2, NM 175399.3, NM 175399.4, NP 780608.1

RefSeq Size:1789 bpRefSeq ORF:738 bp

 Locus ID:
 109075

 UniProt ID:
 Q92119

 Cytogenetics:
 15 D3

 MW:
 26.2 kDa

Gene Summary: Non-catalytic component of the RNA exosome complex which has 3'->5' exoribonuclease

activity and participates in a multitude of cellular RNA processing and degradation events. In the nucleus, the RNA exosome complex is involved in proper maturation of stable RNA species such as rRNA, snRNA and snoRNA, in the elimination of RNA processing by-products and non-coding 'pervasive' transcripts, such as antisense RNA species and promoter-upstream transcripts (PROMPTs), and of mRNAs with processing defects, thereby limiting or excluding their export to the cytoplasm. The RNA exosome may be involved in Ig class switch recombination (CSR) and/or Ig variable region somatic hypermutation (SHM) by targeting AICDA deamination activity to transcribed dsDNA substrates. In the cytoplasm, the RNA exosome complex is involved in general mRNA turnover and specifically degrades inherently unstable mRNAs containing AU-rich elements (AREs) within their 3' untranslated regions, and in RNA surveillance pathways, preventing translation of aberrant mRNAs. It seems to be

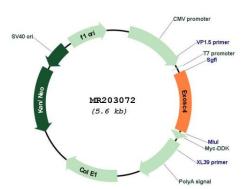
for ribonucleolysis, and to serve as a scaffold for the association with catalytic subunits and accessory proteins or complexes. EXOSC4 binds to ARE-containing RNAs (By similarity).

involved in degradation of histone mRNA. The catalytic inactive RNA exosome core complex of 9 subunits (Exo-9) is proposed to play a pivotal role in the binding and presentation of RNA

[UniProtKB/Swiss-Prot Function]



Product images:



Circular map for MR203072