

Product datasheet for MR203036L4

OriGene Technologies, Inc.

9620 Medical Center Drive, Ste 200 Rockville, MD 20850, US Phone: +1-888-267-4436 https://www.origene.com techsupport@origene.com EU: info-de@origene.com CN: techsupport@origene.cn

Mettl10 (Eef1akmt2) (NM_028095) Mouse Tagged Lenti ORF Clone

Product data:

Product Type: Expression Plasmids

Product Name: Mettl10 (Eef1akmt2) (NM_028095) Mouse Tagged Lenti ORF Clone

Tag: mGFP

Symbol: Eef1akmt2

Synonyms: 2010208K18Rik; Mettl10

Mammalian Cell

Selection:

Puromycin

Vector: pLenti-C-mGFP-P2A-Puro (PS100093)

E. coli Selection: Chloramphenicol (34 ug/mL)


ORF Nucleotide

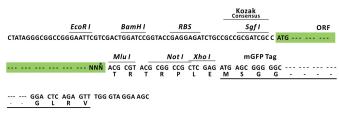
The ORF insert of this clone is exactly the same as(MR203036).

Sequence:

Restriction Sites: Sgfl-Mlul

Cloning Scheme:





^{*} The last codon before the Stop codon of the ORF

ACCN: NM_028095

ORF Size: 732 bp





Mettl10 (Eef1akmt2) (NM_028095) Mouse Tagged Lenti ORF Clone - MR203036L4

OTI Disclaimer: The molecular sequence of this clone aligns with the gene accession number as a point of

reference only. However, individual transcript sequences of the same gene can differ through naturally occurring variations (e.g. polymorphisms), each with its own valid existence. This clone is substantially in agreement with the reference, but a complete review of all prevailing

variants is recommended prior to use. More info

OTI Annotation: This clone was engineered to express the complete ORF with an expression tag. Expression

varies depending on the nature of the gene.

Components: The ORF clone is ion-exchange column purified and shipped in a 2D barcoded Matrix tube

containing 10ug of transfection-ready, dried plasmid DNA (reconstitute with 100 ul of water).

Reconstitution Method: 1. Centrifuge at 5,000xg for 5min.

2. Carefully open the tube and add 100ul of sterile water to dissolve the DNA.

3. Close the tube and incubate for 10 minutes at room temperature.

4. Briefly vortex the tube and then do a quick spin (less than 5000xg) to concentrate the liquid

at the bottom.

5. Store the suspended plasmid at -20°C. The DNA is stable for at least one year from date of

shipping when stored at -20°C.

Note: Plasmids are not sterile. For experiments where strict sterility is required, filtration with

0.22um filter is required.

RefSeq: <u>NM 028095.1</u>, <u>NP 082371.1</u>

 RefSeq Size:
 1097 bp

 RefSeq ORF:
 735 bp

 Locus ID:
 72096

 UniProt ID:
 Q9D853

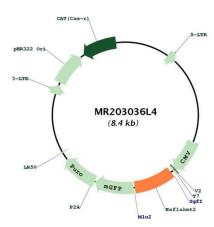
Cytogenetics: 7 F3

Gene Summary: Protein-lysine methyltransferase that selectively catalyzes the trimethylation of EEF1A at 'Lys-

318'.[UniProtKB/Swiss-Prot Function]



Product images:



Circular map for MR203036L4