

Product datasheet for MR202531L4

9620 Medical Center Drive, Ste 200 Rockville, MD 20850, US Phone: +1-888-267-4436 https://www.origene.com techsupport@origene.com EU: info-de@origene.com CN: techsupport@origene.cn

OriGene Technologies, Inc.

Rab27a (NM_023635) Mouse Tagged Lenti ORF Clone

Product data:

Product Type: Expression Plasmids

Product Name: Rab27a (NM_023635) Mouse Tagged Lenti ORF Clone

Tag: mGFP Symbol: Rab27a

Synonyms: 2210402C08Rik; 2410003M20Rik; 4933437C11Rik; ash

Mammalian Cell Puromycin

Selection:

Vector: pLenti-C-mGFP-P2A-Puro (PS100093)

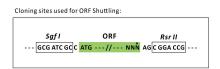
E. coli Selection: Chloramphenicol (34 ug/mL)

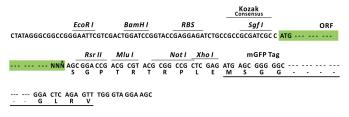
ORF Nucleotide The ORF insert of this clone is exactly the same as(MR202531).

Sequence:

Restriction Sites: Sgfl-Rsrll

Cloning Scheme:





^{*} The last codon before the Stop codon of the ORF

ACCN: NM_023635

ORF Size: 666 bp





Rab27a (NM_023635) Mouse Tagged Lenti ORF Clone - MR202531L4

OTI Disclaimer: The molecular sequence of this clone aligns with the gene accession number as a point of

reference only. However, individual transcript sequences of the same gene can differ through naturally occurring variations (e.g. polymorphisms), each with its own valid existence. This clone is substantially in agreement with the reference, but a complete review of all prevailing

variants is recommended prior to use. More info

OTI Annotation: This clone was engineered to express the complete ORF with an expression tag. Expression

varies depending on the nature of the gene.

Components: The ORF clone is ion-exchange column purified and shipped in a 2D barcoded Matrix tube

containing 10ug of transfection-ready, dried plasmid DNA (reconstitute with 100 ul of water).

Reconstitution Method: 1. Centrifuge at 5,000xg for 5min.

2. Carefully open the tube and add 100ul of sterile water to dissolve the DNA.

3. Close the tube and incubate for 10 minutes at room temperature.

4. Briefly vortex the tube and then do a quick spin (less than 5000xg) to concentrate the liquid

at the bottom.

5. Store the suspended plasmid at -20°C. The DNA is stable for at least one year from date of

shipping when stored at -20°C.

RefSeq: NM 023635.5, NP 076124.1

RefSeq Size:3066 bpRefSeq ORF:666 bpLocus ID:11891UniProt ID:Q9ERI2

Cytogenetics: 9 40.08 cM

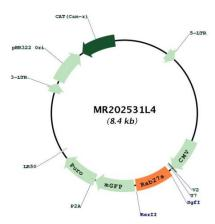
Gene Summary: The protein encoded by this gene is a member of the Rab family of proteins, which is the

vesicular transport, together with its specific effectors. Mutations in this gene cause several defects, including actin-based melanosome transport defects and immunodeficiency. Mutations in the human ortholog of this gene are associated with Griscelli syndrome type 2. Alternative splicing results in multiple transcript variants. [provided by RefSeq, Jul 2014]

largest family within the Ras superfamily of GTPases. This gene product is thought to regulate



Product images:



Circular map for MR202531L4