

Product datasheet for MR202096

9620 Medical Center Drive, Ste 200 Rockville, MD 20850, US Phone: +1-888-267-4436 https://www.origene.com techsupport@origene.com EU: info-de@origene.com CN: techsupport@origene.cn

OriGene Technologies, Inc.

Arl6ip1 (NM 019419) Mouse Tagged ORF Clone

Product data:

Product Type: Expression Plasmids

Product Name: Arl6ip1 (NM_019419) Mouse Tagged ORF Clone

Tag: Myc-DDK
Symbol: Arl6ip1

Synonyms: Aip-1; AIP-6; AL022945; Arl6ip; ARMER; AU042858; C85138; mKIAA0069

Mammalian Cell

Selection:

Neomycin

Vector:pCMV6-Entry (PS100001)E. coli Selection:Kanamycin (25 ug/mL)ORF Nucleotide>MR202096 ORF sequence

Sequence: Red=Cloning site Blue=ORF Green=Tags(s)

 ${\tt TTTTGTAATACGACTCACTATAGGGCGGCCGGGAATTCGTCGACTGGATCCGGTACCGAGGAGATCTGCC}$

GCCGCGATCGCC

CAAAAGGGAGATAAACAAACTTCTCAAGCAAAAAGAAAAGAAAAATGAG

ACGCGTACGCGGCCGCTCGAGCAGAAACTCATCTCAGAAGAGGATCTGGCAGCAAATGATATCCTGGATT

ACAAGGATGACGACGATAAGGTTTAA

Protein Sequence: >MR202096 protein sequence

Red=Cloning site Green=Tags(s)

MAEGDNRSSNLLAVETASLEEQLQGWGEVMLMADKVLRWERAWFPPAIMGVVSLLFLIIYYLDPSVLSGV SCFVMFLCLADYLVPILAPRIFGSNKWTTEQQQRFHEICSNLVKTRRAVGWWKRLFSLKEEKPKMYFMT

 $\verb|MIISLAAVAWVGQQVHNLLLTYLIVTFVLLLPGLNQHGIILKYIGMAKREINKLLKQKEKKNE|\\$

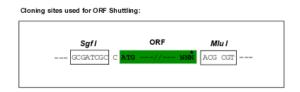
TRTRPLEQKLISEEDLAANDILDYKDDDDKV

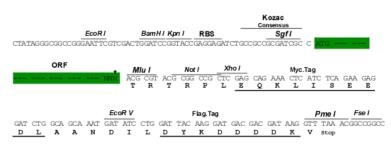


ORIGENE

Restriction Sites: Sgfl-Mlul

Cloning Scheme:





^{*} The last codon before the Stop codon of the ORF

ACCN: NM_019419

ORF Size: 612 bp

OTI Disclaimer: The molecular sequence of this clone aligns with the gene accession number as a point of

reference only. However, individual transcript sequences of the same gene can differ through naturally occurring variations (e.g. polymorphisms), each with its own valid existence. This clone is substantially in agreement with the reference, but a complete review of all prevailing

variants is recommended prior to use. More info

OTI Annotation: This clone was engineered to express the complete ORF with an expression tag. Expression

varies depending on the nature of the gene.

Components: The ORF clone is ion-exchange column purified and shipped in a 2D barcoded Matrix tube

containing 10ug of transfection-ready, dried plasmid DNA (reconstitute with 100 ul of water).

Reconstitution Method: 1. Centrifuge at 5,000xg for 5min.

2. Carefully open the tube and add 100ul of sterile water to dissolve the DNA.

3. Close the tube and incubate for 10 minutes at room temperature.

4. Briefly vortex the tube and then do a quick spin (less than 5000xg) to concentrate the liquid

at the bottom.

5. Store the suspended plasmid at -20°C. The DNA is stable for at least one year from date of

shipping when stored at -20°C.

RefSeq: <u>NM 019419.2</u>

RefSeq Size:2154 bpRefSeq ORF:612 bpLocus ID:54208

UniProt ID: Q9JKW0



Cytogenetics: 7 F1

MW: 23.4 kDa

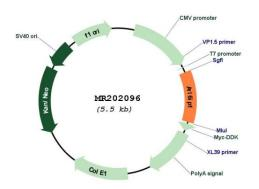
Gene Summary: Positively regulates SLC1A1/EAAC1-mediated glutamate transport by increasing its affinity for

glutamate in a PKC activity-dependent manner. Promotes the catalytic efficiency of SLC1A1/EAAC1 probably by reducing its interaction with ARL6IP5, a negative regulator of SLC1A1/EAAC1-mediated glutamate transport (PubMed:18684713). Plays a role in the formation and stabilization of endoplasmic reticulum tubules. Negatively regulates apoptosis,

possibly by modulating the activity of caspase-9 (CASP9). Inhibits cleavage of CASP9-dependent substrates and downstream markers of apoptosis but not CASP9 itself. May be involved in protein transport, membrane trafficking, or cell signaling during hematopoietic

maturation (By similarity).[UniProtKB/Swiss-Prot Function]

Product images:



Circular map for MR202096