

Product datasheet for MR201583

Sip1 (BC053424) Mouse Tagged ORF Clone

Product data:

Product Type: Expression Plasmids

Product Name: Sip1 (BC053424) Mouse Tagged ORF Clone

Tag: Myc-DDK

Symbol: Sip1

Synonyms: Gemin2

Mammalian Cell Selection:

Neomycin

Vector:pCMV6-Entry (PS100001)E. coli Selection:Kanamycin (25 ug/mL)ORF Nucleotide>MR201583 ORF sequence

Sequence: Red=Cloning site Blue=ORF Green=Tags(s)

TTTTGTAATACGACTCACTATAGGGCGGCCGGGAATTCGTCGACTGGATCCGGTACCGAGGAGATCTGCC

GCCGCGATCGCC

GATCGATTATGTACAAGTTGGTTTTCCTCCTTTGCTTAGTATTG

ACGCGTACGCGGCCGCTCGAGCAGAAACTCATCTCAGAAGAGGATCTGGCAGCAAATGATATCCTGGATT

ACAAGGATGACGACGATAAGGTTTAA

Protein Sequence: >MR201583 protein sequence

Red=Cloning site Green=Tags(s)

MYVLLNCRIEAAQCPDVVVAQIDPKKLKRKQSVNISVQRFSPLSSRWEHGSIQAGLAQEELRVLHLHPKA ASGRLTPRQLGFPDASLRLKVTLQHFSGNNNKWHIFQLFDRVYTSIEITGNHNSWTVMWQCQNLKMKKAG

KNFVWVKGYVLKGPLDRLQRKALGSIMYKLVFLLCLVL

TRTRPLEQKLISEEDLAANDILDYKDDDDKV

Restriction Sites: Sgfl-Mlul



OriGene Technologies, Inc. 9620 Medical Center Drive, Ste 200

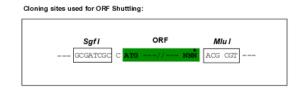
CN: techsupport@origene.cn

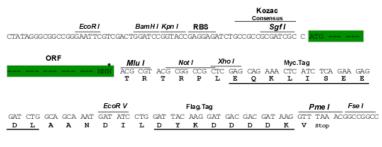
Rockville, MD 20850, US Phone: +1-888-267-4436 https://www.origene.com techsupport@origene.com EU: info-de@origene.com



ORF Size:

Cloning Scheme:





^{*} The last codon before the Stop codon of the ORF

ACCN: BC053424

OTI Disclaimer: The molecular sequence of this clone aligns with the gene accession number as a point of

reference only. However, individual transcript sequences of the same gene can differ through naturally occurring variations (e.g. polymorphisms), each with its own valid existence. This clone is substantially in agreement with the reference, but a complete review of all prevailing

variants is recommended prior to use. More info

OTI Annotation: This clone was engineered to express the complete ORF with an expression tag. Expression

varies depending on the nature of the gene.

Components: The ORF clone is ion-exchange column purified and shipped in a 2D barcoded Matrix tube

containing 10ug of transfection-ready, dried plasmid DNA (reconstitute with 100 ul of water).

Reconstitution Method: 1. Centrifuge at 5,000xg for 5min.

534 bp

2. Carefully open the tube and add 100ul of sterile water to dissolve the DNA.

3. Close the tube and incubate for 10 minutes at room temperature.

4. Briefly vortex the tube and then do a quick spin (less than 5000xg) to concentrate the liquid

at the bottom.

5. Store the suspended plasmid at -20°C. The DNA is stable for at least one year from date of

shipping when stored at -20°C.

RefSeq: BC053424, AAH53424

 RefSeq Size:
 2064 bp

 RefSeq ORF:
 536 bp

 Locus ID:
 66603

 Cytogenetics:
 12 C1

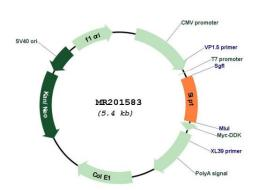
 MW:
 20.4 kDa



Gene Summary:

This gene encodes one of the proteins found in the survival of motor neuron (SMN) complex, which consists of the SMN protein and several gemin proteins. The SMN complex is localized to a subnuclear compartment called gems (gemini of coiled bodies) and is required for assembly of spliceosomal small nuclear ribonucleoproteins (snRNP) and for pre-mRNA splicing. This protein interacts directly with the SMN protein and it is required for formation of the SMN complex. Disruption of this gene in mouse resulted in impaired snRNP assembly, and motor neuron degeneration. [provided by RefSeq, Sep 2015]

Product images:



Circular map for MR201583