

Product datasheet for MR201357L3

Dgcr6 (BC048503) Mouse Tagged Lenti ORF Clone

Product data:

Product Type: Expression Plasmids

Product Name: Dgcr6 (BC048503) Mouse Tagged Lenti ORF Clone

Tag: Myc-DDK Symbol: Dgcr6

Mammalian Cell Puromycin

Selection:

Vector: pLenti-C-Myc-DDK-P2A-Puro (PS100092)

E. coli Selection: Chloramphenicol (34 ug/mL)

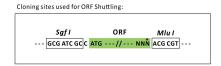
ORF Nucleotide

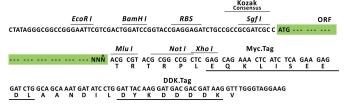
Sequence:

The ORF insert of this clone is exactly the same as(MR201357).

Restriction Sites: Sgfl-Mlul

Cloning Scheme:





^{*} The last codon before the Stop codon of the ORF.

ACCN: BC048503 **ORF Size:** 498 bp



OriGene Technologies, Inc. 9620 Medical Center Drive, Ste 200

CN: techsupport@origene.cn

Rockville, MD 20850, US Phone: +1-888-267-4436 https://www.origene.com techsupport@origene.com EU: info-de@origene.com

Dgcr6 (BC048503) Mouse Tagged Lenti ORF Clone - MR201357L3

OTI Disclaimer: The molecular sequence of this clone aligns with the gene accession number as a point of

reference only. However, individual transcript sequences of the same gene can differ through naturally occurring variations (e.g. polymorphisms), each with its own valid existence. This clone is substantially in agreement with the reference, but a complete review of all prevailing

variants is recommended prior to use. More info

OTI Annotation: This clone was engineered to express the complete ORF with an expression tag. Expression

varies depending on the nature of the gene.

Components: The ORF clone is ion-exchange column purified and shipped in a 2D barcoded Matrix tube

containing 10ug of transfection-ready, dried plasmid DNA (reconstitute with 100 ul of water).

Reconstitution Method: 1. Centrifuge at 5,000xg for 5min.

2. Carefully open the tube and add 100ul of sterile water to dissolve the DNA.

3. Close the tube and incubate for 10 minutes at room temperature.

4. Briefly vortex the tube and then do a quick spin (less than 5000xg) to concentrate the liquid

at the bottom.

5. Store the suspended plasmid at -20°C. The DNA is stable for at least one year from date of

shipping when stored at -20°C.

RefSeq: <u>BC048503.1</u>

RefSeq Size:948 bpRefSeq ORF:500 bpLocus ID:13353

Cytogenetics: 16 11.19 cM

Gene Summary: This gene encodes a protein that is similar to the gonadal protein in Drosophila (fruit fly). The

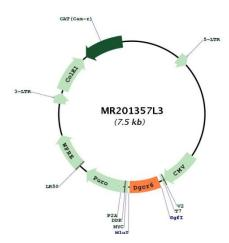
encoded protein is thought to play a role in migration of neural crest cells during development. Deletions in the human gene are associated with DiGeorge syndrome (or velocardiofacial syndrome) which has many clinical features including cardiac abnormalities,

cleft palate, atypical facial features, hypocalcemia, hypoparathyroidism and defective development or congenital absence of the thymus. Alternative splicing results in multiple

transcript variants. [provided by RefSeq, Jan 2014]



Product images:



Circular map for MR201357L3