

# **Product datasheet for MR201227**

### Il1rn (NM\_031167) Mouse Tagged ORF Clone

#### **Product data:**

**Product Type:** Expression Plasmids

**Product Name:** Il1rn (NM\_031167) Mouse Tagged ORF Clone

Tag: Myc-DDK

Symbol: Il1rn

Synonyms: F630041P17Rik; IL-1ra

Mammalian Cell

Selection:

Neomycin

Vector:pCMV6-Entry (PS100001)E. coli Selection:Kanamycin (25 ug/mL)ORF Nucleotide>MR201227 ORF sequence

Sequence: Red=Cloning site Blue=ORF Green=Tags(s)

TTTTGTAATACGACTCACTATAGGGCCGGCCGGGAATTCGTCGACTGGATCCGGTACCGAGGAGATCTGCC

GCCGCGATCGCC

ACCAACACCGGAAGAGCCCCTTATAGTCACGAAGTTCTACTTCCAGGAAGACCAA

 ACGCGTACGCGGCCGCTCGAGCAGAAACTCATCTCAGAAGAGGATCTGGCAGCAAATGATATCCTGGATT

ACAAGGATGACGACGATAAG**GTTTAA** 

Protein Sequence: >MR201227 protein sequence

Red=Cloning site Green=Tags(s)

MASEAACRPSGKRPCKMQAFRIWDTNQKTFYLRNNQLIAGYLQGPNIKLEEKLDMVPIDLHSVFLGIHGG KLCLSCAKSGDDIKLQLEEVNITDLSKNKEEDKRFTFIRSEKGPTTSFESAACPGWFLCTTLEADRPVSL

TNTPEEPLIVTKFYFQEDQ

TRTRPLEQKLISEEDLAANDILDYKDDDDKV

**Restriction Sites:** Sgfl-Mlul



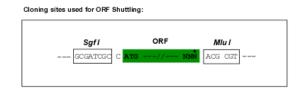
**OriGene Technologies, Inc.** 9620 Medical Center Drive, Ste 200

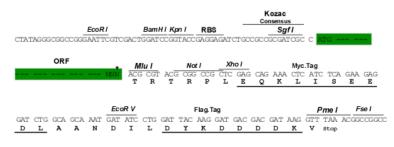
CN: techsupport@origene.cn

Rockville, MD 20850, US Phone: +1-888-267-4436 https://www.origene.com techsupport@origene.com EU: info-de@origene.com



#### **Cloning Scheme:**





<sup>\*</sup> The last codon before the Stop codon of the ORF

**ACCN:** NM\_031167

ORF Size: 480 bp

**OTI Disclaimer:** 

Due to the inherent nature of this plasmid, standard methods to replicate additional amounts of DNA in E. coli are highly likely to result in mutations and/or rearrangements. Therefore, OriGene does not guarantee the capability to replicate this plasmid DNA. Additional amounts of DNA can be purchased from OriGene with batch-specific, full-sequence verification at a reduced cost. Please contact our customer care team at <a href="mailto:customport@origene.com">customport@origene.com</a> or by calling 301.340.3188 option 3 for pricing and delivery.

The molecular sequence of this clone aligns with the gene accession number as a point of reference only. However, individual transcript sequences of the same gene can differ through naturally occurring variations (e.g. polymorphisms), each with its own valid existence. This clone is substantially in agreement with the reference, but a complete review of all prevailing variants is recommended prior to use. <u>More info</u>

**OTI Annotation:** 

This clone was engineered to express the complete ORF with an expression tag. Expression varies depending on the nature of the gene.

Components:

The ORF clone is ion-exchange column purified and shipped in a 2D barcoded Matrix tube containing 10ug of transfection-ready, dried plasmid DNA (reconstitute with 100 ul of water).

Reconstitution Method:

- 1. Centrifuge at 5,000xg for 5min.
- 2. Carefully open the tube and add 100ul of sterile water to dissolve the DNA.
- 3. Close the tube and incubate for 10 minutes at room temperature.
- 4. Briefly vortex the tube and then do a quick spin (less than 5000xg) to concentrate the liquid at the bottom.
- 5. Store the suspended plasmid at -20°C. The DNA is stable for at least one year from date of shipping when stored at -20°C.



RefSeq: NM 031167.1, NM 031167.2, NM 031167.3, NM 031167.4, NM 031167.5, NP 112444.1

 RefSeq Size:
 2464 bp

 RefSeq ORF:
 480 bp

 Locus ID:
 16181

 UniProt ID:
 P25085

 Cytogenetics:
 2 16.36 cM

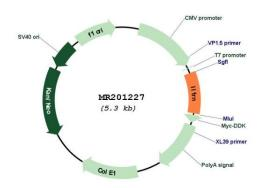
 MW:
 18 kDa

**Gene Summary:** Inhibits the activity of interleukin-1 by binding to receptor IL1R1 and preventing its

association with the coreceptor IL1RAP for signaling. Has no interleukin-1 like activity.

[UniProtKB/Swiss-Prot Function]

## **Product images:**



Circular map for MR201227