

# **Product datasheet for MR201044**

## Spa17 (NM\_011449) Mouse Tagged ORF Clone

### **Product data:**

**Product Type:** Expression Plasmids

**Product Name:** Spa17 (NM\_011449) Mouse Tagged ORF Clone

Tag: Myc-DDK
Symbol: Spa17

**Synonyms:** Sp17

Mammalian Cell Neomycin

Selection:

Vector:pCMV6-Entry (PS100001)E. coli Selection:Kanamycin (25 ug/mL)

ORF Nucleotide >MR201044 representing NM\_011449

Sequence: Red=Cloning site Blue=ORF Green=Tags(s)

TTTTGTAATACGACTCACTATAGGGCGGCCGGGAATTCGTCGACTGGATCCGGTACCGAGGAGATCTGCC

GCCGCGATCGCC

GAGAATCTGAAAGAAGAGGCAGACAAT

**ACGCGT**ACGCGGCCGCTCGAGCAGAAACTCATCTCAGAAGAGGATCTGGCAGCAAATGATATCCTGGATT

ACAAGGATGACGACGATAAGGTTTAA

Chromatograms: <a href="https://cdn.origene.com/chromatograms/mm9050">https://cdn.origene.com/chromatograms/mm9050</a> e06.zip

Restriction Sites: Sgfl-Mlul



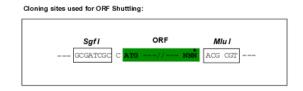
**OriGene Technologies, Inc.** 9620 Medical Center Drive, Ste 200

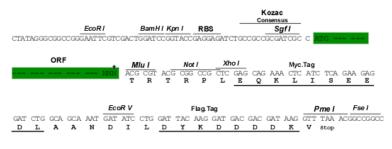
CN: techsupport@origene.cn

Rockville, MD 20850, US Phone: +1-888-267-4436 https://www.origene.com techsupport@origene.com EU: info-de@origene.com



#### **Cloning Scheme:**





<sup>\*</sup> The last codon before the Stop codon of the ORF

**ACCN:** NM\_011449

ORF Size: 447 bp

**OTI Disclaimer:** The molecular sequence of this clone aligns with the gene accession number as a point of

reference only. However, individual transcript sequences of the same gene can differ through naturally occurring variations (e.g. polymorphisms), each with its own valid existence. This clone is substantially in agreement with the reference, but a complete review of all prevailing

variants is recommended prior to use. More info

**OTI Annotation:** This clone was engineered to express the complete ORF with an expression tag. Expression

varies depending on the nature of the gene.

**Components:** The ORF clone is ion-exchange column purified and shipped in a 2D barcoded Matrix tube

containing 10ug of transfection-ready, dried plasmid DNA (reconstitute with 100 ul of water).

**Reconstitution Method:** 1. Centrifuge at 5,000xg for 5min.

2. Carefully open the tube and add 100ul of sterile water to dissolve the DNA.

3. Close the tube and incubate for 10 minutes at room temperature.

4. Briefly vortex the tube and then do a quick spin (less than 5000xg) to concentrate the liquid

at the bottom.

5. Store the suspended plasmid at -20°C. The DNA is stable for at least one year from date of

shipping when stored at -20°C.

**RefSeq:** <u>NM 011449.2</u>, <u>NP 035579.1</u>



### Spa17 (NM\_011449) Mouse Tagged ORF Clone - MR201044

RefSeq Size: 700 bp
RefSeq ORF: 450 bp
Locus ID: 20686
UniProt ID: Q62252
Cytogenetics: 9 A4

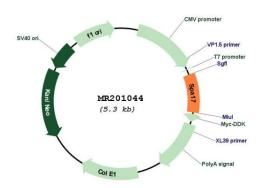
MW: 17.7 kDa

**Gene Summary:** Sperm surface zona pellucida binding protein. Helps to bind spermatozoa to the zona

pellucida with high affinity. Might function in binding zona pellucida and carbohydrates (By

similarity).[UniProtKB/Swiss-Prot Function]

# **Product images:**



Circular map for MR201044