

Product datasheet for MR201030

Crcp (NM_007761) Mouse Tagged ORF Clone

Product data:

Product Type: Expression Plasmids

Product Name: Crcp (NM_007761) Mouse Tagged ORF Clone

Tag: Myc-DDK

Symbol: Crcp

Synonyms: AL022669

Mammalian Cell Neomycin

Selection:

Vector:pCMV6-Entry (PS100001)E. coli Selection:Kanamycin (25 ug/mL)

ORF Nucleotide >MR201030 ORF sequence

Sequence: Red=Cloning site Blue=ORF Green=Tags(s)

TTTTGTAATACGACTCACTATAGGGCGGCCGGGAATTCGTCGACTGGATCCGGTACCGAGGAGATCTGCC

GCCGCGATCGCC

ATGGAAGTGAAGGATGCGAACGCAGCACTGCTCAGCAACTATGAGGTGTTCCAGTTACTAACGGATCTCA
AAGAGCAGCGGAAGGAGGAGGAGAAGAACAAGCATAGCGCTGGGCAGCAGAACTTGAACGCCATCACCTA
TGAGACACTAAAGTACATATCAAAAACACCATGTAGGAACCAGAGTCCAGCGATTGTCCAAGAATTCCTC
ACAGCAATGAAAAGCCACAAGCTGACCAAAGCGGAGAAGCTGCAGCTGCTGAATCACAGGCCGATGACCG
CGGTGGAGATCCAGCTGATGGTAGAAGAGAGAGAGAGAACAGAGCACTAGCAATGACGTG
GCACACTGTCACTAGCATTCTGCCTGCAGGTCCAGAGGATGAACAGAGCAAAAGCACTAGCAATGACGTG

GCTATGGAAGAGGAGGAGCCAGCA

ACGCGTACGCGGCCGCTCGAGCAGAAACTCATCTCAGAAGAGGGATCTGGCAGCAAATGATATCCTGGATT

ACAAGGATGACGACGATAAGGTTTAA

Protein Sequence: >MR201030 protein sequence

Red=Cloning site Green=Tags(s)

MEVKDANAALLSNYEVFQLLTDLKEQRKESGKNKHSAGQQNLNAITYETLKYISKTPCRNQSPAIVQEFL TAMKSHKLTKAEKLQLLNHRPMTAVEIQLMVEESEERLTEEQIEALLHTVTSILPAGPEDEQSKSTSNDV

AMEEEEPA

TRTRPLEQKLISEEDLAANDILDYKDDDDKV

Restriction Sites: Sgfl-Mlul



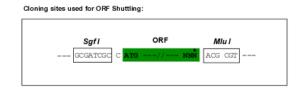
OriGene Technologies, Inc. 9620 Medical Center Drive, Ste 200

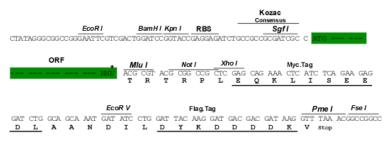
CN: techsupport@origene.cn

Rockville, MD 20850, US Phone: +1-888-267-4436 https://www.origene.com techsupport@origene.com EU: info-de@origene.com



Cloning Scheme:





^{*} The last codon before the Stop codon of the ORF

ACCN: NM_007761

ORF Size: 447 bp

OTI Disclaimer: The molecular sequence of this clone aligns with the gene accession number as a point of

reference only. However, individual transcript sequences of the same gene can differ through naturally occurring variations (e.g. polymorphisms), each with its own valid existence. This clone is substantially in agreement with the reference, but a complete review of all prevailing

variants is recommended prior to use. More info

OTI Annotation: This clone was engineered to express the complete ORF with an expression tag. Expression

varies depending on the nature of the gene.

Components: The ORF clone is ion-exchange column purified and shipped in a 2D barcoded Matrix tube

containing 10ug of transfection-ready, dried plasmid DNA (reconstitute with 100 ul of water).

Reconstitution Method: 1. Centrifuge at 5,000xg for 5min.

2. Carefully open the tube and add 100ul of sterile water to dissolve the DNA.

3. Close the tube and incubate for 10 minutes at room temperature.

4. Briefly vortex the tube and then do a quick spin (less than 5000xg) to concentrate the liquid

at the bottom.

5. Store the suspended plasmid at -20°C. The DNA is stable for at least one year from date of

shipping when stored at -20°C.

RefSeq: <u>NM 007761.1, NM 007761.2, NP 031787.1</u>

RefSeq Size: 1474 bp
RefSeq ORF: 447 bp
Locus ID: 12909
UniProt ID: 035427



Cytogenetics: 5 G1.3 MW: 16.7 kDa

Gene Summary: DNA-dependent RNA polymerase catalyzes the transcription of DNA into RNA using the four

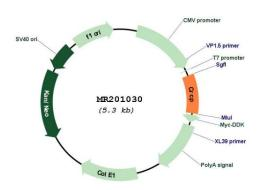
ribonucleoside triphosphates as substrates. Specific peripheric component of RNA

polymerase III which synthesizes small RNAs, such as 5S rRNA and tRNAs. Plays a key role in sensing and limiting infection by intracellular bacteria and DNA viruses. Acts as nuclear and cytosolic DNA sensor involved in innate immune response. Can sense non-self dsDNA that serves as template for transcription into dsRNA. The non-self RNA polymerase III transcripts

induce type I interferon and NF- Kappa-B through the RIG-I pathway (By similarity).

[UniProtKB/Swiss-Prot Function]

Product images:



Circular map for MR201030