

Product datasheet for MR200846

9620 Medical Center Drive, Ste 200 Rockville, MD 20850, US Phone: +1-888-267-4436 https://www.origene.com techsupport@origene.com EU: info-de@origene.com CN: techsupport@origene.cn

OriGene Technologies, Inc.

Golga7 (NM_020585) Mouse Tagged ORF Clone

Product data:

Product Type: Expression Plasmids

Product Name: Golga7 (NM_020585) Mouse Tagged ORF Clone

Tag: Myc-DDK
Symbol: Golga7

Synonyms: AB041568; C130038N16Rik; GCP16; GOLGA3AP1; HSPC041; R75586

Mammalian Cell Neomycin

Selection:

ORF Nucleotide

Vector:pCMV6-Entry (PS100001)E. coli Selection:Kanamycin (25 ug/mL)

Sequence: Red=Cloning site Blue=ORF Green=Tags(s)

>MR200846 ORF sequence

TTTTGTAATACGACTCACTATAGGGCGGCCGGGAATTCGTCGACTGGATCCGGTACCGAGGAGATCTGCC

GCCGCGATCGCC

ACGCGTACGCGGCCGCTCGAGCAGAAACTCATCTCAGAAGAGGATCTGGCAGCAAATGATATCCTGGATT

ACAAGGATGACGACGATAAG**GTTTAA**

Protein Sequence: >MR200846 protein sequence

Red=Cloning site Green=Tags(s)

MRPQQAPVSGKVFIQRDYSSGTRCQFQTKFPAELENRIDRQQFEETVRTLNNLYAEAEKLGGQSYLEGCL ACLTAYTIFLCMETHYEKVLKKVSKYIQEQNEKIYAPQGLLLTDPIERGLRVIEITIYEDRGVSSGR

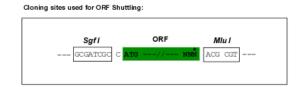
TRTRPLEQKLISEEDLAANDILDYKDDDDKV

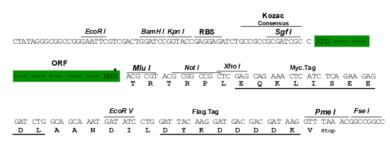
Restriction Sites: Sgfl-Mlul





Cloning Scheme:





^{*} The last codon before the Stop codon of the ORF

ACCN: NM_020585

ORF Size: 414 bp

OTI Disclaimer: The molecular sequence of this clone aligns with the gene accession number as a point of

reference only. However, individual transcript sequences of the same gene can differ through naturally occurring variations (e.g. polymorphisms), each with its own valid existence. This clone is substantially in agreement with the reference, but a complete review of all prevailing

variants is recommended prior to use. More info

OTI Annotation: This clone was engineered to express the complete ORF with an expression tag. Expression

varies depending on the nature of the gene.

Components: The ORF clone is ion-exchange column purified and shipped in a 2D barcoded Matrix tube

containing 10ug of transfection-ready, dried plasmid DNA (reconstitute with 100 ul of water).

Reconstitution Method: 1. Centrifuge at 5,000xg for 5min.

2. Carefully open the tube and add 100ul of sterile water to dissolve the DNA.

3. Close the tube and incubate for 10 minutes at room temperature.

4. Briefly vortex the tube and then do a quick spin (less than 5000xg) to concentrate the liquid

at the bottom.

5. Store the suspended plasmid at -20°C. The DNA is stable for at least one year from date of

shipping when stored at -20°C.

RefSeq: <u>NM 020585.2</u>, <u>NP 065610.2</u>

RefSeq Size: 2031 bp RefSeq ORF: 414 bp Locus ID: 57437



UniProt ID: Q91W53

Cytogenetics: 8 A2

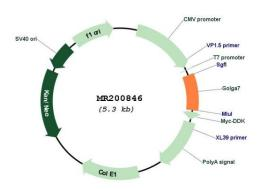
MW: 15.8 kDa

Gene Summary: May be involved in protein transport from Golgi to cell surface. The ZDHHC9-GOLGA7

complex is a palmitoyltransferase specific for HRAS and NRAS (By similarity).

[UniProtKB/Swiss-Prot Function]

Product images:



Circular map for MR200846