

Product datasheet for MR200842

Ndufb7 (NM 025843) Mouse Tagged ORF Clone

Product data:

Product Type: Expression Plasmids

Product Name: Ndufb7 (NM_025843) Mouse Tagged ORF Clone

Tag: Myc-DDK
Symbol: Ndufb7

Synonyms: 1110002H15Rik

Mammalian Cell

Selection:

Neomycin

Vector:pCMV6-Entry (PS100001)E. coli Selection:Kanamycin (25 ug/mL)ORF Nucleotide>MR200842 ORF sequence

Sequence: Red=Cloning site Blue=ORF Green=Tags(s)

TTTTGTAATACGACTCACTATAGGGCGGCCGGGAATTCGTCGACTGGATCCGGTACCGAGGAGATCTGCC

GCCGCGATCGCC

ATGGGGGCGCACCTGACCCGGCGCTATCTGTGGGATGCCTCGGTGGAGCCTGACCCCGAGAAGATACCCA
GCTTCCCGCCGGACCTCGGCTTTCCGGAGCGCAAGGAGCGAGTGATGGTGGCCACCACAACAAGAGATGAT
GGATGCCCAGCTGACACTGCAGCAACGTGACTACTGTGCCCACTACCTCATCCGGCTGCTGAAGTGCAAG
CGAGACAGCTTCCCCAACTTCCTGGCCTGCAAGCACGAGCAGCACGACTGGGACTACTGCGAGCACCTGG
ATTACGTGAAACGCATGAAGGAGTTTGAACGTGAGCGGCGACTGCTCCAAAGGAAGAAGCAAGGGCACT
GAAGGAAGCACCGGGTAGCCCAAGGCCAGGGAGAAGGAGAGGAGGGCCCTG

ACGCGTACGCGGCCGCTCGAGCAGAAACTCATCTCAGAAGAGGATCTGGCAGCAAATGATATCCTGGATT

ACAAGGATGACGACGATAAGGTTTAA

Protein Sequence: >MR200842 protein sequence

Red=Cloning site Green=Tags(s)

MGAHLTRRYLWDASVEPDPEKIPSFPPDLGFPERKERVMVATQQEMMDAQLTLQQRDYCAHYLIRLLKCK RDSFPNFLACKHEQHDWDYCEHLDYVKRMKEFERERRLLQRKKRRALKEARVAQGQGEGEVGPEVAL

TRTRPLEQKLISEEDLAANDILDYKDDDDKV

Restriction Sites: Sgfl-Mlul



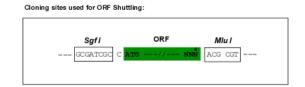
OriGene Technologies, Inc. 9620 Medical Center Drive, Ste 200

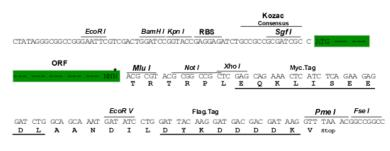
CN: techsupport@origene.cn

Rockville, MD 20850, US Phone: +1-888-267-4436 https://www.origene.com techsupport@origene.com EU: info-de@origene.com



Cloning Scheme:





^{*} The last codon before the Stop codon of the ORF

ACCN: NM_025843

ORF Size: 414 bp

OTI Disclaimer: The molecular sequence of this clone aligns with the gene accession number as a point of

reference only. However, individual transcript sequences of the same gene can differ through naturally occurring variations (e.g. polymorphisms), each with its own valid existence. This clone is substantially in agreement with the reference, but a complete review of all prevailing

variants is recommended prior to use. More info

OTI Annotation: This clone was engineered to express the complete ORF with an expression tag. Expression

varies depending on the nature of the gene.

Components: The ORF clone is ion-exchange column purified and shipped in a 2D barcoded Matrix tube

containing 10ug of transfection-ready, dried plasmid DNA (reconstitute with 100 ul of water).

Reconstitution Method: 1. Centrifuge at 5,000xg for 5min.

2. Carefully open the tube and add 100ul of sterile water to dissolve the DNA.

3. Close the tube and incubate for 10 minutes at room temperature.

4. Briefly vortex the tube and then do a quick spin (less than 5000xg) to concentrate the liquid

at the bottom.

5. Store the suspended plasmid at -20°C. The DNA is stable for at least one year from date of

shipping when stored at -20°C.

RefSeq: <u>NM 025843.3</u>, <u>NP 080119.1</u>

RefSeq Size: 533 bp
RefSeq ORF: 414 bp
Locus ID: 66916



UniProt ID: Q9CR61

Cytogenetics: 8 C2

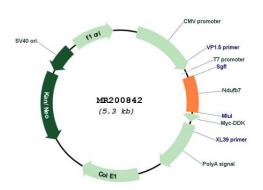
MW: 16.3 kDa

Gene Summary: Accessory subunit of the mitochondrial membrane respiratory chain NADH dehydrogenase

(Complex I), that is believed not to be involved in catalysis. Complex I functions in the transfer of electrons from NADH to the respiratory chain. The immediate electron acceptor for the

enzyme is believed to be ubiquinone.[UniProtKB/Swiss-Prot Function]

Product images:



Circular map for MR200842