

## **Product datasheet for MR200667**

## Cxcl9 (NM\_008599) Mouse Tagged ORF Clone

### **Product data:**

**Product Type:** Expression Plasmids

**Product Name:** Cxcl9 (NM\_008599) Mouse Tagged ORF Clone

Tag: Myc-DDK

Symbol: Cxcl9

Synonyms: BB139920; CMK; crg-10; Mig; MuMIG; Scyb9

Mammalian Cell

Selection:

Neomycin

Vector:pCMV6-Entry (PS100001)E. coli Selection:Kanamycin (25 ug/mL)ORF Nucleotide>MR200667 ORF sequence

Sequence: Red=Cloning site Blue=ORF Green=Tags(s)

TTTTGTAATACGACTCACTATAGGGCCGGCCGGGAATTCGTCGACTGGATCCGGTACCGAGGAGATCTGCC

GCCGCGATCGCC

ATGAAGTCCGCTGTTCTTTTCCTTTTTGGGCATCATCTTCCTGGAGCAGTGTGGAGTTCGAGGAACCCTAG
TGATAAGGAATGCACGATGCTCCTGCATCAGCACCAGCCGAGGCACGGTCCACTACAAATCCCTCAAAGA
CCTCAAACAGTTTGCCCCCAAGCCCCAATTGCAACAAAACTGAAATCATTGCTACACTGAAGAACGGAGAT
CAAACCTGCCTAGATCCGGACTCGGCAAATGTGAAGAAGCTGATGAAAGAATGGGAAAAGAATCAACC
AAAAGAAAAAGCAAAAGGAGGGGGAAAAAACATCAAAAGAACATGAAAAAACAGAAAAACCCAAAACACCCCA

AAGTCGTCGTCGTTCAAGGAAGACTACA

**ACGCGT**ACGCGGCCGCTCGAGCAGAAACTCATCTCAGAAGAGGATCTGGCAGCAAATGATATCCTGGATT

ACAAGGATGACGACGATAAG**GTTTAA** 

**Protein Sequence:** >MR200667 protein sequence

Red=Cloning site Green=Tags(s)

MKSAVLFLLGIIFLEQCGVRGTLVIRNARCSCISTSRGTVHYKSLKDLKQFAPSPNCNKTEIIATLKNGD

QTCLDPDSANVKKLMKEWEKKINQKKKQKRGKKHQKNMKNRKPKTPQSRRRSRKTT

TRTRPLEQKLISEEDLAANDILDYKDDDDKV

Restriction Sites: Sgfl-Mlul



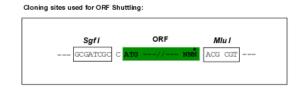
**OriGene Technologies, Inc.** 9620 Medical Center Drive, Ste 200

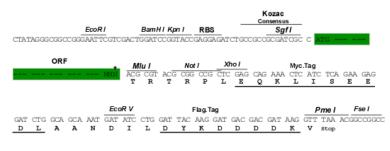
CN: techsupport@origene.cn

Rockville, MD 20850, US Phone: +1-888-267-4436 https://www.origene.com techsupport@origene.com EU: info-de@origene.com



#### **Cloning Scheme:**





<sup>\*</sup> The last codon before the Stop codon of the ORF

**ACCN:** NM 008599

ORF Size: 381 bp

**OTI Disclaimer:** The molecular sequence of this clone aligns with the gene accession number as a point of

reference only. However, individual transcript sequences of the same gene can differ through naturally occurring variations (e.g. polymorphisms), each with its own valid existence. This clone is substantially in agreement with the reference, but a complete review of all prevailing

variants is recommended prior to use. More info

**OTI Annotation:** This clone was engineered to express the complete ORF with an expression tag. Expression

varies depending on the nature of the gene.

Components: The ORF clone is ion-exchange column purified and shipped in a 2D barcoded Matrix tube

containing 10ug of transfection-ready, dried plasmid DNA (reconstitute with 100 ul of water).

**Reconstitution Method:** 1. Centrifuge at 5,000xg for 5min.

2. Carefully open the tube and add 100ul of sterile water to dissolve the DNA.

3. Close the tube and incubate for 10 minutes at room temperature.

4. Briefly vortex the tube and then do a quick spin (less than 5000xg) to concentrate the liquid

at the bottom.

5. Store the suspended plasmid at -20°C. The DNA is stable for at least one year from date of

shipping when stored at -20°C.

**RefSeq:** NM 008599.1, NM 008599.2, NM 008599.3, NM 008599.4, NP 032625.2

RefSeq Size: 2905 bp
RefSeq ORF: 381 bp
Locus ID: 17329



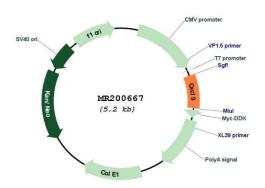
UniProt ID: P18340

Cytogenetics: 5 46.51 cM MW: 14.5 kDa

**Gene Summary:** May be a cytokine that affects the growth, movement, or activation state of cells that

participate in immune and inflammatory response.[UniProtKB/Swiss-Prot Function]

# **Product images:**



Circular map for MR200667