

Product datasheet for MR200565

Uxt (BC029258) Mouse Tagged ORF Clone

Product data:

Product Type: Expression Plasmids

Product Name: Uxt (BC029258) Mouse Tagged ORF Clone

Tag: Myc-DDK

Symbol: Uxt

Synonyms: 0910002B17Rik

Mammalian Cell Neomycin

Selection:

Vector:pCMV6-Entry (PS100001)E. coli Selection:Kanamycin (25 ug/mL)ORF Nucleotide>MR200565 ORF sequence

Sequence: Red=Cloning site Blue=ORF Green=Tags(s)

TTTTGTAATACGACTCACTATAGGGCCGGCCGGGAATTCGTCGACTGGATCCGGTACCGAGGAGATCTGCC

GCCGCGATCGCC

ATGGCGACGCCCCGAAACGGCGGGCCTTGGATATGGTGGGGGAGAAAGTGCTGCGGTACGAGACCTTTA TCAGTGACGTACTGCAGCAGACCTTGCAAAAAGGTGCTGGATCATCGAGACAAGGTATATGAGCAGCTGTC CGTATATCTTCAACTAAGAAATGTCATTGAGCGACTCCAGGAAACTAATCACTCGGAGTTATATATGCAG GTGGATTTGGGCTGTAACTTCTTCGTTGACACAGTGGTCCCAGATACTTCACGCATCTATGTGGCCCTGG GATATGGTTTTTTCCTGGAACTGACACTGGCTGAAGCACTCAAGTTCATTGACCGAAAGAGTTCTCTCCT

CACAGAG

ACGCGTACGCGGCCGCTCGAGCAGAAACTCATCTCAGAAGAGGATCTGGCAGCAAATGATATCCTGGATT

ACAAGGATGACGACGATAAG**GTTTAA**

Protein Sequence: >MR200565 protein sequence

Red=Cloning site Green=Tags(s)

MATPPKRRALDMVGEKVLRYETFISDVLQRDLQKVLDHRDKVYEQLSVYLQLRNVIERLQETNHSELYMQ

VDLGCNFFVDTVVPDTSRIYVALGYGFFLELTLAEALKFIDRKSSLLTE

TRTRPLEQKLISEEDLAANDILDYKDDDDKV

Restriction Sites: Sgfl-Mlul



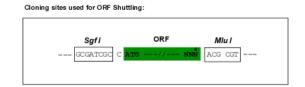
OriGene Technologies, Inc. 9620 Medical Center Drive, Ste 200

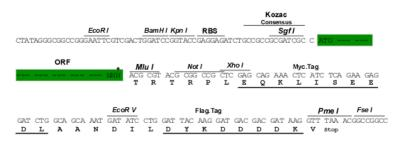
CN: techsupport@origene.cn

Rockville, MD 20850, US Phone: +1-888-267-4436 https://www.origene.com techsupport@origene.com EU: info-de@origene.com



Cloning Scheme:





^{*} The last codon before the Stop codon of the ORF

ACCN: BC029258 **ORF Size:** 357 bp

OTI Disclaimer: The molecular sequence of this clone aligns with the gene accession number as a point of

reference only. However, individual transcript sequences of the same gene can differ through naturally occurring variations (e.g. polymorphisms), each with its own valid existence. This clone is substantially in agreement with the reference, but a complete review of all prevailing

variants is recommended prior to use. More info

OTI Annotation: This clone was engineered to express the complete ORF with an expression tag. Expression

varies depending on the nature of the gene.

Components: The ORF clone is ion-exchange column purified and shipped in a 2D barcoded Matrix tube

containing 10ug of transfection-ready, dried plasmid DNA (reconstitute with 100 ul of water).

Reconstitution Method: 1. Centrifuge at 5,000xg for 5min.

2. Carefully open the tube and add 100ul of sterile water to dissolve the DNA.

3. Close the tube and incubate for 10 minutes at room temperature.

4. Briefly vortex the tube and then do a quick spin (less than 5000xg) to concentrate the liquid

at the bottom.

5. Store the suspended plasmid at -20°C. The DNA is stable for at least one year from date of

shipping when stored at -20°C.

Note: Plasmids are not sterile. For experiments where strict sterility is required, filtration with

0.22um filter is required.

RefSeq: BC029258, AAH29258

RefSeq Size: 701 bp



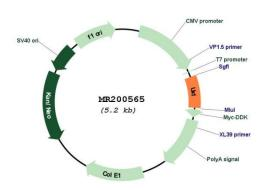
RefSeq ORF: 359 bp
Locus ID: 22294
Cytogenetics: X A1.3
MW: 13.9 kDa

Gene Summary: Involved in gene transcription regulation. Acts in concert with the corepressor URI1 to

regulate androgen receptor AR-mediated transcription. Together with URI1, associates with chromatin to the NKX3-1 promoter region. Negatively regulates the transcriptional activity of the estrogen receptor ESR1 by inducing its translocation into the cytoplasm. May act as nuclear chaperone that facilitates the formation of the NF-kappa-B enhanceosome and thus positively regulates NF-kappa-B transcription activity. Potential component of mitochondrial-associated LRPPRC, a multidomain organizer that potentially integrates mitochondria and the microtubular cytoskeleton with chromosome remodeling. Increasing concentrations of UXT contributes to progressive aggregation of mitochondria and cell death potentially through its association with LRPPRC. Suppresses cell transformation and it might mediate this function by interaction and inhibition of the biological activity of cell proliferation and survival stimulatory

factors like MECOM.[UniProtKB/Swiss-Prot Function]

Product images:



Circular map for MR200565