

Product datasheet for MR200498

Selenoh (NM 001033166) Mouse Tagged ORF Clone

Product data:

Product Type: Expression Plasmids

Product Name: Selenoh (NM_001033166) Mouse Tagged ORF Clone

Tag: Myc-DDK
Symbol: Selenoh

Synonyms: 2700094K13Rik; Se; Selh

Mammalian Cell Neomycin

Selection:

Vector:pCMV6-Entry (PS100001)E. coli Selection:Kanamycin (25 ug/mL)

ORF Nucleotide >MR200498 ORF sequence

Sequence: Red=Cloning site Blue=ORF Green=Tags(s)

 $\verb|TTTGTAATACGACTCACTATAGGGCGGCCGGGAATTCGTCGACTGGATCCGGTACCGAGGAGATCTGCC| \\$

GCCGCGATCGCC

ATGGCCCCCCACGGAAGAAAGCGTAAGGCGGGGGCCGCGCCTATGGAGACGGTGGACAAGCGCGAGAAAC TGGCGGAGGGCGCGACATGTTGAGCATTGTACGAGCTGACGCTGTACGGCCGCCATGCTGCTGC CTTGAGCCAGGCTCTGCAACTGGAGGCCCCAGAGCTACCTGTGCAAGTGAACCCGTCCAAACCGCGGAGG GGCAGCTTCGAGGTGACGCTGCTGCGACAACAGCCGTGTTGAACTCTGGACTGGTATTAAGAAGG GCCCTCCACGAAAGCTCAAATTTCCTGAGCCTCAAGAGGTGGTTGAAGAATTGAAGAAGTACCTTTCA

AGCGGACCGACGCGTACGCGGCCGCTCGAGCAGAAACTCATCTCAGAAGAGATCTGGCAGCAAATGATATCC

TGGATTACAAGGATGACGACGATAAGGTTTAA

Protein Sequence: >MR200498 protein sequence

Red=Cloning site Green=Tags(s)

MAPHGRKRKAGAAPMETVDKREKLAEGATVVIEHCTS*RVYGRHAAALSQALQLEAPELPVQVNPSKPRR

GSFEVTLLRSDNSRVELWTGIKKGPPRKLKFPEPQEVVEELKKYLS

SGPTRTRPLEQKLISEEDLAANDILDYKDDDDK**V**

Restriction Sites: Sgfl-Rsrll




OriGene Technologies, Inc. 9620 Medical Center Drive, Ste 200

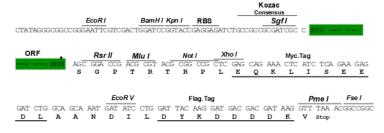
CN: techsupport@origene.cn

Rockville, MD 20850, US Phone: +1-888-267-4436 https://www.origene.com techsupport@origene.com EU: info-de@origene.com



Cloning Scheme:





^{*} The last codon before the Stop codon of the ORF

ACCN: NM_001033166

ORF Size: 351 bp

OTI Disclaimer: The molecular sequence of this clone aligns with the gene accession number as a point of

reference only. However, individual transcript sequences of the same gene can differ through naturally occurring variations (e.g. polymorphisms), each with its own valid existence. This clone is substantially in agreement with the reference, but a complete review of all prevailing

variants is recommended prior to use. More info

OTI Annotation: This clone was engineered to express the complete ORF with an expression tag. Expression

varies depending on the nature of the gene.

Components: The ORF clone is ion-exchange column purified and shipped in a 2D barcoded Matrix tube

containing 10ug of transfection-ready, dried plasmid DNA (reconstitute with 100 ul of water).

Reconstitution Method: 1. Centrifuge at 5,000xg for 5min.

2. Carefully open the tube and add 100ul of sterile water to dissolve the DNA.

3. Close the tube and incubate for 10 minutes at room temperature.

4. Briefly vortex the tube and then do a quick spin (less than 5000xg) to concentrate the liquid

at the bottom.

5. Store the suspended plasmid at -20°C. The DNA is stable for at least one year from date of

shipping when stored at -20°C.

RefSeq: NM 001033166.3

RefSeq Size: 697 bp RefSeq ORF: 351 bp



Locus ID: 72657

UniProt ID: Q3UQA7

Cytogenetics: 2 D

MW: 12.9 kDa

Gene Summary: This gene encodes a nucleolar protein, which belongs to the SelWTH family. It functions as an

oxidoreductase, and has been shown to protect neurons against UVB-induced damage by

inhibiting apoptotic cell death pathways, promote mitochondrial biogenesis and

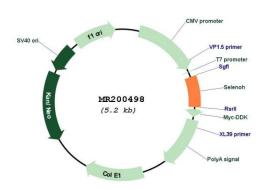
mitochondrial function, and suppress cellular senescence through genome maintenance and

redox regulation. This protein is a selenoprotein, containing the rare amino acid

selenocysteine (Sec) at its active site. Sec is encoded by the UGA codon, which normally signals translation termination. The 3' UTRs of selenoprotein mRNAs contain a conserved stem-loop structure, designated the Sec insertion sequence (SECIS) element, that is necessary for the recognition of UGA as a Sec codon, rather than as a stop signal. Alternatively spliced

transcript variants have been found for this gene. [provided by RefSeq, May 2016]

Product images:



Circular map for MR200498