

Product datasheet for MR200355

Txn1 (NM_011660) Mouse Tagged ORF Clone

Product data:

Product Type: Expression Plasmids

Product Name: Txn1 (NM_011660) Mouse Tagged ORF Clone

Tag: Myc-DDK

Symbol: Txn1

Synonyms: ADF; AW550880; Trx1; Txn

Mammalian Cell Neomycin

Selection:

Vector:pCMV6-Entry (PS100001)E. coli Selection:Kanamycin (25 ug/mL)

ORF Nucleotide >MR200355 ORF sequence

Sequence: Red=Cloning site Blue=ORF Green=Tags(s)

TTTTGTAATACGACTCACTATAGGGCGGCCGGGAATTCGTCGACTGGATCCGGTACCGAGGAGATCTGCC

GCCGCGATCGCC

ATGGTGAAGCTGATCGAGAGCAAGGAAGCTTTTCAGGAGGCCCTGGCCGCCGCGGGAGACAAGCTTGTCG
TGGTGGACTTCTCTGCTACGTGGTGTGGACCTTGCAAAATGATCAAGCCCTTCTTCCATTCCCTCTGTGA
CAAGTATTCCAATGTGGTGTTCCTTGAAGTGGATGTGGATGACTGCCAGGATGTTGCTGCAGACTGTGAA
GTCAAATGCATGCCGACCTTCCAGTTTTTATAAAAAGGGTCAAAAGGTGGGGGAGTTCTCCGGTGCTAACA

AGGAAAAGCTTGAAGCCTCTATTACTGAATATGCC

ACGCGTACGCGGCCGCTCGAGCAGAAACTCATCTCAGAAGAGGATCTGGCAGCAAATGATATCCTGGATT

ACAAGGATGACGACGATAAGGTTTAA

Protein Sequence: >MR200355 protein sequence

Red=Cloning site Green=Tags(s)

MVKLIESKEAFQEALAAAGDKLVVVDFSATWCGPCKMIKPFFHSLCDKYSNVVFLEVDVDDCQDVAADCE

VKCMPTFQFYKKGQKVGEFSGANKEKLEASITEYA

TRTRPLEQKLISEEDLAANDILDYKDDDDKV

Restriction Sites: Sgfl-Mlul



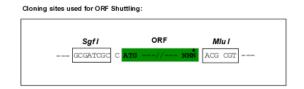
OriGene Technologies, Inc. 9620 Medical Center Drive, Ste 200

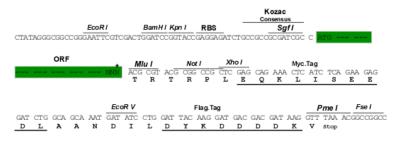
CN: techsupport@origene.cn

Rockville, MD 20850, US Phone: +1-888-267-4436 https://www.origene.com techsupport@origene.com EU: info-de@origene.com



Cloning Scheme:





^{*} The last codon before the Stop codon of the ORF

ACCN: NM_011660

ORF Size: 318 bp

OTI Disclaimer: Due to the inherent nature of this plasmid, standard methods to replicate additional amounts

of DNA in E. coli are highly likely to result in mutations and/or rearrangements. Therefore, OriGene does not guarantee the capability to replicate this plasmid DNA. Additional amounts of DNA can be purchased from OriGene with batch-specific, full-sequence verification at a reduced cost. Please contact our customer care team at customercom or by

calling 301.340.3188 option 3 for pricing and delivery.

The molecular sequence of this clone aligns with the gene accession number as a point of reference only. However, individual transcript sequences of the same gene can differ through naturally occurring variations (e.g. polymorphisms), each with its own valid existence. This clone is substantially in agreement with the reference, but a complete review of all prevailing

variants is recommended prior to use. More info

OTI Annotation: This clone was engineered to express the complete ORF with an expression tag. Expression

varies depending on the nature of the gene.

Components: The ORF clone is ion-exchange column purified and shipped in a 2D barcoded Matrix tube

containing 10ug of transfection-ready, dried plasmid DNA (reconstitute with 100 ul of water).



Reconstitution Method:

- 1. Centrifuge at 5,000xg for 5min.
- 2. Carefully open the tube and add 100ul of sterile water to dissolve the DNA.
- 3. Close the tube and incubate for 10 minutes at room temperature.
- 4. Briefly vortex the tube and then do a quick spin (less than 5000xg) to concentrate the liquid at the bottom.
- 5. Store the suspended plasmid at -20°C. The DNA is stable for at least one year from date of shipping when stored at -20°C.

RefSeq: <u>NM 011660.3</u>, <u>NP 035790.1</u>

 RefSeq Size:
 1051 bp

 RefSeq ORF:
 318 bp

 Locus ID:
 22166

 UniProt ID:
 P10639

 Cytogenetics:
 4 31.87 cM

 MW:
 11.7 kDa

Gene Summary: Participates in various redox reactions through the reversible oxidation of its active center

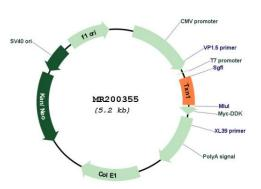
dithiol to a disulfide and catalyzes dithiol-disulfide exchange reactions (By similarity). Plays a role in the reversible S-nitrosylation of cysteine residues in target proteins, and thereby contributes to the response to intracellular nitric oxide. Nitrosylates the active site Cys of CASP3 in response to nitric oxide (NO), and thereby inhibits caspase-3 activity. Induces the

FOS/JUN AP-1 DNA binding activity in ionizing radiation (IR) cells through its

oxidation/reduction status and stimulates AP-1 transcriptional activity (By similarity).

[UniProtKB/Swiss-Prot Function]

Product images:



Circular map for MR200355