

## **Product datasheet for MG227566**

## Map1lc3a (NM 025735) Mouse Tagged ORF Clone

**Product data:** 

**Product Type:** Expression Plasmids

**Product Name:** Map1lc3a (NM\_025735) Mouse Tagged ORF Clone

Tag: TurboGFP Symbol: Map1lc3a

**Synonyms:** 1010001H21Rik; 4922501H04Rik; LC3; LC3a

Mammalian Cell Neomycin

Selection:

**Vector:** pCMV6-AC-GFP (PS100010)

E. coli Selection: Ampicillin (100 ug/mL)

ORF Nucleotide >MG227566 representing NM\_025735

Sequence: Red=Cloning site Blue=ORF Green=Tags(s)

TTTTGTAATACGACTCACTATAGGGCGGCCGGGAATTCGTCGACTGGATCCGGTACCGAGGAGATCTGCC

GCCGCGATCGCC

ATGCCCTCCGACCGGCCTTTCAAGCAGCGGCGCAGCTTCGCCGACCGCTGTAAGGAGGTGCAGCAGATCC GCGACCAGCACCACCAGTAAGATCCCGGTGATCATCGAGCGCTACAAGGGTGAGAAGCAGCTGCCTGTCCT GGATAAGACCAAGTTTCTGGTCCCAGACCATGTTAACATGAGCGAGTTGGTCAAGATCATCCGGCGCCGC CTGCAACTCAACCCCACGCAGGCCTTCTTCCTGCTGGTCAACCAGCACAGCATGGTGAGCGTCTCCACAC CCATCGCTGACATCTATGAACAGGAGAAGGATGAAGACGGATTCCTCTACATGGTCTACGCCTCCCAAGA

AACCTTCGGCTTC

ACGCGTACGCGGCCGCTCGAG - GFP Tag - GTTTAA

**Protein Sequence:** >MG227566 representing NM\_025735

Red=Cloning site Green=Tags(s)

MPSDRPFKQRRSFADRCKEVQQIRDQHPSKIPVIIERYKGEKQLPVLDKTKFLVPDHVNMSELVKIIRRR

LQLNPTQAFFLLVNQHSMVSVSTPIADIYEQEKDEDGFLYMVYASQETFGF

TRTRPLE - GFP Tag - V

Chromatograms: <a href="https://cdn.origene.com/chromatograms/ja2586">https://cdn.origene.com/chromatograms/ja2586</a> e04.zip

**Restriction Sites:** Sgfl-Mlul



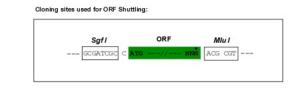
**OriGene Technologies, Inc.** 9620 Medical Center Drive, Ste 200

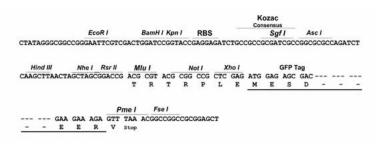
CN: techsupport@origene.cn

Rockville, MD 20850, US Phone: +1-888-267-4436 https://www.origene.com techsupport@origene.com EU: info-de@origene.com



## **Cloning Scheme:**





**ACCN:** NM\_025735

ORF Size: 363 bp

**OTI Disclaimer:** Due to the inherent nature of this plasmid, standard methods to replicate additional amounts

of DNA in E. coli are highly likely to result in mutations and/or rearrangements. Therefore, OriGene does not guarantee the capability to replicate this plasmid DNA. Additional amounts of DNA can be purchased from OriGene with batch-specific, full-sequence verification at a reduced cost. Please contact our customer care team at <a href="mailto:customercom">customercom</a> or by

calling 301.340.3188 option 3 for pricing and delivery.

The molecular sequence of this clone aligns with the gene accession number as a point of reference only. However, individual transcript sequences of the same gene can differ through naturally occurring variations (e.g. polymorphisms), each with its own valid existence. This clone is substantially in agreement with the reference, but a complete review of all prevailing

variants is recommended prior to use. More info

**OTI Annotation:** This clone was engineered to express the complete ORF with an expression tag. Expression

varies depending on the nature of the gene.

**Components:** The ORF clone is ion-exchange column purified and shipped in a 2D barcoded Matrix tube

containing 10ug of transfection-ready, dried plasmid DNA (reconstitute with 100 ul of water).



**Reconstitution Method:** 

- 1. Centrifuge at 5,000xg for 5min.
- 2. Carefully open the tube and add 100ul of sterile water to dissolve the DNA.
- 3. Close the tube and incubate for 10 minutes at room temperature.
- 4. Briefly vortex the tube and then do a quick spin (less than 5000xg) to concentrate the liquid at the bottom.

5. Store the suspended plasmid at -20°C. The DNA is stable for at least one year from date of

shipping when stored at -20°C.

**RefSeq:** <u>NM 025735.3</u>, <u>NP 080011.1</u>

 RefSeq Size:
 983 bp

 RefSeq ORF:
 366 bp

 Locus ID:
 66734

 UniProt ID:
 Q91VR7

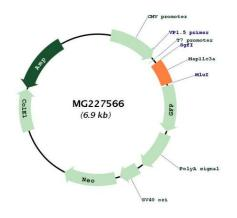
 Cytogenetics:
 2 H1

Gene Summary: Ubiquitin-like modifier involved in formation of autophagosomal vacuoles (autophagosomes).

Whereas LC3s are involved in elongation of the phagophore membrane, the GABARAP/GATE-16 subfamily is essential for a later stage in autophagosome maturation.[UniProtKB/Swiss-

Prot Function]

## **Product images:**



Circular map for MG227566