

Product datasheet for MG227477

Lyn (NM_010747) Mouse Tagged ORF Clone

Product data:

Product Type: Expression Plasmids

Product Name: Lyn (NM_010747) Mouse Tagged ORF Clone

Tag: TurboGFP

Symbol: Lyn

Synonyms: AA407514; Hck-2; p53Lyn; p56Lyn

Mammalian Cell Neomycin

Selection:

Vector: pCMV6-AC-GFP (PS100010)

E. coli Selection: Ampicillin (100 ug/mL)

OriGene Technologies, Inc.

9620 Medical Center Drive, Ste 200 Rockville, MD 20850, US Phone: +1-888-267-4436 https://www.origene.com techsupport@origene.com EU: info-de@origene.com CN: techsupport@origene.cn





ORF Nucleotide Sequence:

>MG227477 representing NM_010747
Red=Cloning site Blue=ORF Green=Tags(s)

TTTTGTAATACGACTCACTATAGGGCGGCCGGGAATTCGTCGACTGGATCCGGTACCGAGGAGATCTGCCGCCGCGATCGCC

ATGGGATGTATTAAATCAAAAAGGAAAGACAATCTCAATGACGATGAAGTAGATTCGAAGACTCAACCAG GGTGGCCTTATACCCTTATGATGGCATCCACCCAGATGACTTGTCCTTCAAGAAAGGAGAAAAGATGAAA GCAACTACGTGGCCAAGGTCAACACCTTAGAAACTGAAGAGTGGTTCTTCAAGGACATAACAAGGAAAGA TGCAGAGCGACAGCTTCTGGCACCAGGGAACAGTGCAGGAGCTTTCCTTATCAGAGAAAGCGAAACTTTA AAGGGAAGCTTCTCTCTCTCTGTCAGAGATTATGACCCTATGCATGGTGATGTCATTAAGCACTACAAAA TTAGAAGTCTGGACAATGGTGGCTATTACATCTCTCCCCGCATCACTTTTCCCTGCATCAGTGACATGAT CAGAAGCCATGGGATAAAGATGCCTGGGAGATCCCCCGGGAGTCCATTAAGTTGGTGAAAAAGCTTGGCG CAGGGCAGTTTGGGGAAGTCTGGATGGGTTACTATAACAACAGCACAAAGGTGGCTGTGAAGACCCTCAA GCCCGGCACCATGTCTGTGCAGGCATTCCTGGAAGAGGCCAACCTCATGAAGACCTTGCAACATGACAAG CTAGTGCGGCTGTACGCTGTGGTCACCAAGGAGGAGCCCATCTACATCATCACCGAGTTCATGGCTAAGG GTAGTTTGCTGGATTTCCTCAAGAGTGATGAAGGTGGCAAGGTGCTGCTGCCCAAGCTCATTGACTTCTC GGCCCAGATTGCAGAAGGCATGGCGTACATCGAGCGGAAGAACTACATCCACCGTGATCTGCGAGCTGCT AACGTCCTGGTCTCTGAGTCACTCATGTGCAAGATTGCAGACTTTGGCCTCGCGAGAGTCATCGAAGATA ACGAGTACACAGCAAGGGAAGGTGCGAAGTTCCCTATCAAGTGGACAGCTCCAGAGGCCATCAACTTCGG CTGCTTCACTATCAAATCTGACGTGTGGTCCTTCGGAATTCTCCTGTATGAGATTGTCACCTATGGGAAG ATTCCCTACCCAGGGAGAACCAACGCAGATGTGATGAGCGCACTGTCACAGGGATATCGAATGCCACGCA AACTTTTGACTACTTACAGAGTGTCCTGGATGACTTCTATACAGCCACAGAAGGGCAGTATCAGCAGCAA CCG

ACGCGTACGCGGCCGCTCGAG - GFP Tag - GTTTAA

Protein Sequence:

>MG227477 representing NM_010747 Red=Cloning site Green=Tags(s)

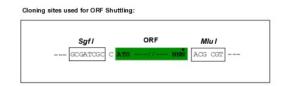
MGCIKSKRKDNLNDDEVDSKTQPVPEFHLLPGQRFQTKDPEEQGDIVVALYPYDGIHPDDLSFKKGEKMK VLEEHGEWWKAKSLSSKREGFIPSNYVAKVNTLETEEWFFKDITRKDAERQLLAPGNSAGAFLIRESETL KGSFSLSVRDYDPMHGDVIKHYKIRSLDNGGYYISPRITFPCISDMIKHYQKQSDGLCRRLEKACISPKP QKPWDKDAWEIPRESIKLVKKLGAGQFGEVWMGYYNNSTKVAVKTLKPGTMSVQAFLEEANLMKTLQHDK LVRLYAVVTKEEPIYIITEFMAKGSLLDFLKSDEGGKVLLPKLIDFSAQIAEGMAYIERKNYIHRDLRAA NVLVSESLMCKIADFGLARVIEDNEYTAREGAKFPIKWTAPEAINFGCFTIKSDVWSFGILLYEIVTYGK IPYPGRTNADVMSALSQGYRMPRMENCPDELYDIMKMCWKEKAEERPTFDYLQSVLDDFYTATEGQYQQQ P

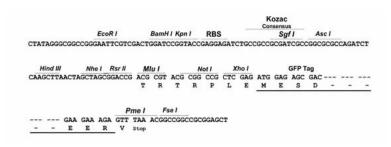
TRTRPLE - GFP Tag - V

Restriction Sites: Sgfl-Mlul



Cloning Scheme:





ACCN: NM_010747

ORF Size: 1473 bp

OTI Disclaimer: The molecular sequence of this clone aligns with the gene accession number as a point of

reference only. However, individual transcript sequences of the same gene can differ through naturally occurring variations (e.g. polymorphisms), each with its own valid existence. This clone is substantially in agreement with the reference, but a complete review of all prevailing

variants is recommended prior to use. More info

OTI Annotation: This clone was engineered to express the complete ORF with an expression tag. Expression

varies depending on the nature of the gene.

Components: The ORF clone is ion-exchange column purified and shipped in a 2D barcoded Matrix tube

containing 10ug of transfection-ready, dried plasmid DNA (reconstitute with 100 ul of water).

Reconstitution Method: 1. Centrifuge at 5,000xg for 5min.

2. Carefully open the tube and add 100ul of sterile water to dissolve the DNA.

3. Close the tube and incubate for 10 minutes at room temperature.

4. Briefly vortex the tube and then do a quick spin (less than 5000xg) to concentrate the liquid

at the bottom.

5. Store the suspended plasmid at -20°C. The DNA is stable for at least one year from date of

shipping when stored at -20°C.

RefSeq: NM 010747.2, NP 034877.2

RefSeq Size: 3393 bp
RefSeq ORF: 1476 bp
Locus ID: 17096
Cytogenetics: 4 2.05 cM

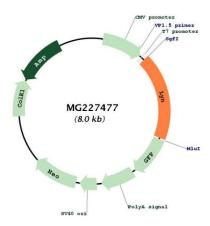


Gene Summary:

Non-receptor tyrosine-protein kinase that transmits signals from cell surface receptors and plays an important role in the regulation of innate and adaptive immune responses, hematopoiesis, responses to growth factors and cytokines, integrin signaling, but also responses to DNA damage and genotoxic agents. Functions primarily as negative regulator, but can also function as activator, depending on the context. Required for the initiation of the B-cell response, but also for its down-regulation and termination. Plays an important role in the regulation of B-cell differentiation, proliferation, survival and apoptosis, and is important for immune self-tolerance. Acts downstream of several immune receptors, including the B-cell receptor, CD79A, CD79B, CD5, CD19, CD22, FCER1, FCGR2, FCGR1A, TLR2 and TLR4. Plays a role in the inflammatory response to bacterial lipopolysaccharide. Mediates the responses to cytokines and growth factors in hematopoietic progenitors, platelets, erythrocytes, and in mature myeloid cells, such as dendritic cells, neutrophils and eosinophils. Acts downstream of EPOR, KIT, MPL, the chemokine receptor CXCR4, as well as the receptors for IL3, IL5 and CSF2. Plays an important role in integrin signaling. Regulates cell proliferation, survival, differentiation, migration, adhesion, degranulation, and cytokine release. Down-regulates signaling pathways by phosphorylation of immunoreceptor tyrosine-based inhibitory motifs (ITIM), that then serve as binding sites for phosphatases, such as PTPN6/SHP-1, PTPN11/SHP-2 and INPP5D/SHIP-1, that modulate signaling by dephosphorylation of kinases and their substrates. Phosphorylates LIME1 in response to CD22 activation. Phosphorylates BTK, CBL, CD5, CD19, CD72, CD79A, CD79B, CSF2RB, DOK1, HCLS1, LILRB3/PIR-B, MS4A2/FCER1B, SYK and TEC. Promotes phosphorylation of SIRPA, PTPN6/SHP-1, PTPN11/SHP-2 and INPP5D/SHIP-1. Required for rapid phosphorylation of FER in response to FCER1 activation. Mediates KIT phosphorylation. Acts as an effector of EPOR (erythropoietin receptor) in controlling KIT expression and may play a role in erythroid differentiation during the switch between proliferation and maturation. Depending on the context, activates or inhibits several signaling cascades. Regulates phosphatidylinositol 3-kinase activity and AKT1 activation. Regulates activation of the MAP kinase signaling cascade, including activation of MAP2K1/MEK1, MAPK1/ERK2, MAPK3/ERK1, MAPK8/JNK1 and MAPK9/JNK2. Mediates activation of STAT5A and/or STAT5B. Phosphorylates LPXN on 'Tyr-72'. Kinase activity facilitates TLR4-TLR6 heterodimerization and signal initiation.[UniProtKB/Swiss-Prot Function]



Product images:



Circular map for MG227477